

© 2001-2018 by Global Journal of Computer Science and Technology, USA



# GLOBAL JOURNAL OF COMPUTER SCIENCE AND TECHNOLOGY: E NETWORK, WEB & SECURITY

# GLOBAL JOURNAL OF COMPUTER SCIENCE AND TECHNOLOGY: E NETWORK, WEB & SECURITY

Volume 18 Issue 2 (Ver. 1.0)

**OPEN ASSOCIATION OF RESEARCH SOCIETY** 

# © Global Journal of Computer Science and Technology. 2018.

All rights reserved.

This is a special issue published in version 1.0 of "Global Journal of Computer Science and Technology "By Global Journals Inc.

All articles are open access articles distributedunder "Global Journal of Computer Science and Technology"

Reading License, which permits restricted use. Entire contents are copyright by of "Global Journal of Computer Science and Technology" unless otherwise noted on specific articles.

No part of this publication may be reproduced or transmitted in any form or by any means, electronic or mechanical, including photocopy, recording, or any information storage and retrieval system, without written permission.

The opinions and statements made in this book are those of the authors concerned. Ultraculture has not verified and neither confirms nor denies any of the foregoing and no warranty or fitness is implied.

Engage with the contents herein at your own risk.

The use of this journal, and the terms and conditions for our providing information, is governed by our Disclaimer, Terms and Conditions and Privacy Policy given on our website <u>http://globaljournals.us/terms-and-condition/</u> <u>menu-id-1463/</u>

By referring / using / reading / any type of association / referencing this journal, this signifies and you acknowledge that you have read them and that you accept and will be bound by the terms thereof.

All information, journals, this journal, activities undertaken, materials, services and our website, terms and conditions, privacy policy, and this journal is subject to change anytime without any prior notice.

Incorporation No.: 0423089 License No.: 42125/022010/1186 Registration No.: 430374 Import-Export Code: 1109007027 Employer Identification Number (EIN): USA Tax ID: 98-0673427

## Global Journals Inc.

(A Delaware USA Incorporation with "Good Standing"; **Reg. Number: 0423089**) Sponsors: Open Association of Research Society Open Scientific Standards

### Publisher's Headquarters office

Global Journals<sup>®</sup> Headquarters 945th Concord Streets, Framingham Massachusetts Pin: 01701, United States of America USA Toll Free: +001-888-839-7392 USA Toll Free Fax: +001-888-839-7392

### Offset Typesetting

Global Journals Incorporated 2nd, Lansdowne, Lansdowne Rd., Croydon-Surrey, Pin: CR9 2ER, United Kingdom

### Packaging & Continental Dispatching

Global Journals Pvt Ltd E-3130 Sudama Nagar, Near Gopur Square, Indore, M.P., Pin:452009, India

Find a correspondence nodal officer near you

To find nodal officer of your country, please email us at *local@globaljournals.org* 

### *eContacts*

Press Inquiries: press@globaljournals.org Investor Inquiries: investors@globaljournals.org Technical Support: technology@globaljournals.org Media & Releases: media@globaljournals.org

Pricing (Excluding Air Parcel Charges):

Yearly Subscription (Personal & Institutional) 250 USD (B/W) & 350 USD (Color)

## EDITORIAL BOARD

### GLOBAL JOURNAL OF COMPUTER SCIENCE AND TECHNOLOGY

## Dr. Corina Sas Dr. Zuriati Ahmad Zukarnain Ph.D., United Kingdom, M.Sc (Information Technology) Dr. Diego Gonzalez-Aquilera Dr. Kassim Mwitondi Ph.D. in Photogrammetry and Computer Vision Head of the Cartographic and Land Engineering Department University of Salamanca, Spain Alessandra Lumini Dr. Osman Balci, Professor

Department of Computer Science Virginia Tech, Virginia University Ph.D. and M.S.Syracuse University, Syracuse, New York M.S. and B.S. Bogazici University, Istanbul, Turkey Web: manta.cs.vt.edu/balci

### Dr. Stefano Berretti

Ph.D. in Computer Engineering and Telecommunications, University of Firenze Professor Department of Information Engineering, University of Firenze, Italy

### Dr. Aziz M. Barbar

Ph.D., IEEE Senior Member Chairperson, Department of Computer Science AUST - American University of Science & Technology Alfred Naccash Avenue - Ashrafieh

## Dr. Prasenjit Chatterjee

Ph.D. Production Engineering in the decision-making and operations research Master of Production Engineering.

School of Computing and Communication Lancaster University Lancaster, UK

M.Sc., PGCLT, Ph.D. Senior Lecturer Applied Statistics/Data Mining, Sheffield Hallam University, UK

Associate Researcher Department of Computer Science and Engineering University of Bologna Italy

## Dr. Kurt Maly

Ph.D. in Computer Networks, New York University, Department of Computer Science Old Dominion University, Norfolk, Virginia

## Dr. Federico Tramarin

Ph.D., Computer Engineering and Networks Group, Institute of Electronics, Italy Department of Information Engineering of the University of Padova, Italy

## Dr. Anis Bey

Dept. of Comput. Sci., Badji Mokhtar-Annaba Univ., Annaba, Algeria

### Dr. Abdurrahman Arslanyilmaz

Computer Science & Information Systems Department

Youngstown State University

Ph.D., Texas A&M University

University of Missouri, Columbia

Gazi University, Turkey

Web: cis.ysu.edu/~aarslanyilmaz/professional\_web

Dr. Sukhvinder Singh Deora

Ph.D., (Network Security), MSc (Mathematics),

Masters in Computer Applications

Dr. Ramadan Elaiess

Ph.D.,

Computer and Information Science

### Nicla Romano

Professor in Cellular and Developmental Biology; Cytology and Histology; Morfogenesis and Comparative Anatomy

## Dr. K. Venkata Subba Reddy

Ph.D in Computer Science and Engineering

### Faisal Mubuke

M.Sc (IT), Bachelor of Business Computing, Diploma in Financial services and Business Computing

## Dr. Yuanyang Zhang

Ph.D in Computer Science

## Anup Badhe

Bachelor of Engineering (Computer Science)

### Dr. Chutisant Kerdvibulvech

Dept. of Inf. & Commun. Technol., Rangsit University Pathum Thani, Thailand Chulalongkorn University Ph.D. Thailand Keio University, Tokyo, Japan

## Dr. Sotiris Kotsiantis

Ph.D. in Computer Science, University of Patras, Greece Department of Mathematics, University of Patras, Greece

## Dr. Manpreet Singh

Ph.D.,

(Computer Science)

## Dr. Muhammad Abid

M.Phil,

Ph.D Thesis submitted and waiting for defense

## Loc Nguyen

Postdoctoral degree in Computer Science

## Jiayi Liu

Physics, Machine Learning,

Big Data Systems

### Asim Gokhan Yetgin

Design, Modelling and Simulation of Electrical Machinery;

Finite Element Method, Energy Saving, Optimization

Dr. S. Nagaprasad

M.Sc, M. Tech, Ph.D

## Contents of the Issue

- i. Copyright Notice
- ii. Editorial Board Members
- iii. Chief Author and Dean
- iv. Contents of the Issue
- 1. Novel System and Method for Telephone Network Planing based on Neutrosophic Graph. *1-10*
- 2. Multiband Antennas Design Techniques for 5G Networks: Present and Future Research Directions. *11-19*
- 3. Performance Analysis of Adhoc on Demand Distance Vector (AODV) and Destination Sequence Routing (DSR) Protocols in Mobile Adhoc Networks (MANET). *21-28*
- 4. An ACO and Mobile Sink based Algorithm for Improvement of MI-Mac for Wsns using Compressive Sensing. *29-33*
- 5. A Model for Congestion Mitigation in Long-Term Evolution Networks using Traffic Shaping. *35-41*
- 6. A Novel Survey Analysis on Energy-Aware Routing Protocols for Manet Applications. 43-46
- v. Fellows
- vi. Auxiliary Memberships
- vii. Preferred Author Guidelines
- viii. Index



GLOBAL JOURNAL OF COMPUTER SCIENCE AND TECHNOLOGY: E NETWORK, WEB & SECURITY Volume 18 Issue 2 Version 1.0 Year 2018 Type: Double Blind Peer Reviewed International Research Journal Publisher: Global Journals Online ISSN: 0975-4172 & Print ISSN: 0975-4350

## Novel System and Method for Telephone Network Planing based on Neutrosophic Graph

## By Said Broumi, Kifayat Ullah, Assia Bakali, Mohamed Talea, Prem Kumar Singh, Tahir Mahmood, Florentin Smarandache, Ayoub Bahnasse, Santanu Kumar Patro & Angelo de Oliveira

University Hassan II

Abstract- Telephony is gaining momentum in the daily lives of individuals and in the activities of all companies. With the great trend towards telephony networks, whether analogue or digital known as Voice over IP (VoIP), the number of calls an individual can receive becomes considerably high. However, effective management of incoming calls to subscribers becomes a necessity. Recently, much attention has been paid towards applications of single-valued neutrosophic graphs in various research fields. One of the suitable reason is it provides a generalized representation of fuzzy graphs (FGs) for dealing with human nature more effectively when compared to existing models i.e. intuitionistic fuzzy graphs (IFGs), inter-valued fuzzy graphs (IVFGs) and bipolar-valued fuzzy graphs (BPVFGs) etc. In this paper we focused on precise analysis of useful information extracted by calls received, not received due to some reasons using the properties of SVNGs.

Keywords: fuzzy graph, intuitionistic fuzzy graph, information extraction, single-valued neutrosophic graph, mobile networks.

GJCST-E Classification: G.2.2



Strictly as per the compliance and regulations of:



© 2018. Said Broumi, Kifayat Ullah, Assia Bakali, Mohamed Talea, Prem Kumar Singh, Tahir Mahmood, Florentin Smarandache, Ayoub Bahnasse, Santanu Kumar Patro & Angelo de Oliveira. This is a research/review paper, distributed under the terms of the Creative Commons Attribution-Noncommercial 3.0 Unported License http://creativecommons.org/licenses/by-nc/3.0/), permitting all non-commercial use, distribution, and reproduction inany medium, provided the original work is properly cited.

## Novel System and Method for Telephone Network Planing based on Neutrosophic Graph

Said Broumi <sup>a</sup>, Kifayat Ullah <sup>e</sup>, Assia Bakali <sup>e</sup>, Mohamed Talea <sup>a</sup>, Prem Kumar Singh<sup>\*</sup>, Tahir Mahmood<sup>§</sup>, Florentin Smarandache <sup>x</sup>, Ayoub Bahnasse <sup>v</sup>, Santanu Kumar Patro <sup>e</sup> & Angelo de Oliveira <sup>ζ</sup>

Abstract- Telephony is gaining momentum in the daily lives of individuals and in the activities of all companies. With the great trend towards telephony networks, whether analogue or digital known as Voice over IP (VoIP), the number of calls an individual can receive becomes considerably high. However, effective management of incoming calls to subscribers becomes a necessity. Recently, much attention has been paid towards applications of single-valued neutrosophic graphs in various research fields. One of the suitable reason is it provides a generalized representation of fuzzy graphs (FGs) for dealing with human nature more effectively when compared to existing models i.e. intuitionistic fuzzy graphs (IFGs), inter-valued fuzzy graphs (IVFGs) and bipolar-valued fuzzy graphs (BPVFGs) etc. In this paper we focused on precise analysis of useful information extracted by calls received, not received due to some reasons using the properties of SVNGs. Hence the proposed method introduced one of the first kind of mathematical model for precise analysis of instantaneous traffic beyond the Erlang unit. To achieve this goal an algorithm is proposed for a neutrosophic mobile network model (NMNM) based on a hypothetical data set. In addition, the drawback and further improvement of proposed method with a mathematical proposition is established for it precise applications.

*Keywords: fuzzy graph, intuitionistic fuzzy graph, information extraction, single-valued neutrosophic graph, mobile networks.* 

### I. INTRODUCTION

elephony, appeared in the 1830s, it was based on music notes, for the exchange of messages. It then became a communication system essentially

Author p: Ecole Royale Navale, Casablanca, Morocco.

Author ¥: Amity Institute of Information Technology, Amity University-Sector 125, Noida-Uttar Pradesh, India.

e-mail: premsingh.csjm@gmail.com

Author χ: Department of Mathematics, University of New Mexico,705 Gurley Avenue, Gallup, NM 87301, USA.

e-mail: fsmarandache@gmail.com

Author v: Laboratory of Information Processing, Faculty of Science Ben M'Sik, University Hassan II, B.P 7955, Sidi Othman, Casablanca, Morocco. e-mail: a.bahnasse@gmail.com

Author  $\Theta$ : Department of Mathematics, Berhampur University, Bhanja Bihar-760007, Berhampur, Odisha, India.

e-mail: ksantanupatro@gmail.com

Author 7: Departamento Acadêmico de Ciência da Computação, Universidade Federal de Rondônia, BR 364 km 9,5 - CEP: 76808-659, Porto Velho - Rondônia, Brasil. e-mail: angelo@unir.br ensuring the transmission and reproduction of speech. Telephony also enables more advanced services such as voicemail, conference calling or voice services. Telephony is based on a telecommunications network, typically, telephony network consists of four main types of equipment: terminals, central systems, ancillary servers, and the access media. we mainly distinguish three types of access media: (i) Land line network, known as Public Switched Telephone Network (PSTN), (ii) wireless network, known as mobile networks, and (iii) private network, whose companies have their own call centre. According to the last report published by the National Telecommunications Regulatory Agency (ANRT) of the kingdom of morocco, the rate of possession of individuals (12 to 65 years) by mobile phone is slightly increasing in May 2017 (95% against 94.4% in 2015).the use of smartphones by individuals recorded a notable evolution and increased to 67% instead of 54.7% in 2015 [1]. with the rapid explosion on access to the telephone network, the number of calls received becomes considerable. Nowadays, the terms "priority of incoming call", "priority of numbers", "trust of calling equipment", etc. are used [2]. Guarantee a quality of experience (QoE) for the customer is therefore becoming a necessity and especially a promoter axis. However, the amount of information that the service provider must process to ensure QoE is very high, and the decision to route, hold, or reject the incoming call must be at real-time.

Recent time the theory of graph is utilized for various process to deal with uncertainty and vagueness in data sets. It is a mathematical tool which deals with large number of data or information in efficient manner. Graph theory is one of the richest research area in mathematics as it has applications in enormous fields including management sciences [3], social sciences [4], computer sciences [5], communication networks [6], in description of group structures [7], database theory [8], economics [9] etc.

L. A. Zadeh [10] introduced the theory of fuzzy sets (FSs) in 1965 as a tool to deal with uncertainties. It was Kaufmann [11] who define FG but an illustrated work on FGs was done by Rosenfeld in [12]. The theory of FGs is of great importance and in the recent decades, it has been used extensively in many areas such as cluster analysis [13-16], slicing [16], in the solution of fuzzy intersecting equations [17, 18], data base theory [8], networking [19], group structures

Author α Δ): Laboratory of Information Processing, Faculty of Science Ben M'Sik, University Hassan II, B.P 7955, Sidi Othman, Casablanca, Morocco. e-mails: broumisaid78@gmail.com,

taleamohamed@yahoo.fr

Author o §: Department of Mathematics & Statistics, International Islamic University, Islamabad. e-mails: tahirbakhat@iiu.edu.pk,

kifayat.phdma72@iiu.edu.pk

e-mail: assiabakali@yahoo.fr

[20, 21], chemical structures [22], navigations [23], traffic controlling [24] etc. The concept of FGs have worth in graph theory as it is the best tool to deal with uncertainties. K. Atanassov [25, 26] proposed the concept of intuitionistic fuzzy sets, an extension of FSs which creates space for IFGs. The concept of IFGs were proposed by R. Parvathi and M. G. Karunambigai [27]. The structure of IFGs is successfully applied in social networks [28], clustering [29], radio coverage network [30] and shortest path problems [31] etc. IFGs effectively deals with uncertainties due to its advance In 1995 F. Smarandache proposed structure. neutrosophic logic which provides a base for neutrosophic set (NS) theory [32, 50]. NS theory is a generalization of IFSs and among one of the best structures of fuzzy logics describing the uncertain situations soundly. To apply NS theory in real life situations a discrete form of NSs is introduced known as single-valued neutrosophic set (SVNS) [33] which give rise to the theory of SVNGs [34, 35]. SVNG is of more advanced structure than IFGs and successfully applied in navigations [36], minimum spanning tree problem [37], shortest path problem [38] so far. Some potential work for SVNGs have been done in [39-50] for partial ignorance in the given information at different granulation [51-52]. In this paper, we have focused on analysis of mobile network for extracting some information to describe the offered or carried network for multi-decision analytics.

Although FG theory has been applied to many real-life problems as discussed earlier however literature provide very less attention has been paid about a mobile network model (MNM) and its analysis for information processing. In a mobile network, there are variable factors such as: receiving a call either from known or unknown number, ignoring a call or couldn't attend due to enormous reasons, and rejecting a call for some reasons. In this case, extracting some useful information or pattern to take a particular decision is a major problem for the researchers. To solve this problem the current paper aimed at developing a neutrosophic set based mobilephone network by presenting NMNM in the field off SVNGs. It is proposed that, how SVNGs can be utilized to store the record of incoming or outgoing calls and how neutrosophic logic can be considered a best tool for such type of problems.

This article is organized as follows: Section 2 consists of some basic ideas. The complete description of NMNM is presented in section 3. In section 4, an algorithm is proposed while in section 5 the proposed NMNM is illustrated by a flow chart. At the end a hypothetical example is discussed in section 6. Some special circumstances and significance of neutrosophic mobile network model are presented in section 7. The article ended with some advantages of proposed model and some concluding remark and discussion.

### II. BASIC CONCEPTS

In this section, some elementary concepts are demonstrated related to graphs including FGs, IFGs and SVNGs. For undefined terms and notions, one may refer to [34-46, 50].

Definition 1[50]. Neutrosophic Set (NS)

Let X be a space of points and let  $x \in X$ . A neutrosophic set  $\overline{S}$  in X is characterized by a truth membership function  $T_S$ , an indeterminacy membership function  $I_S$ , and a falsehood membership function  $F_S.T_S$ ,  $I_S$  and  $F_S$  are real standard or non-standard subsets of  $\neg o^- 1^+ [$ 

 $\left]0^{-},1^{+}\right[$  . The neutrosophic set can be represented as

$$\overline{S} = \left\{ \left( x, T_{\overline{S}}(x), I_{\overline{S}}(x), F_{\overline{S}}(x) \right) \colon x \in X \right\}$$

The sum of  $T_{\bar{S}}(x)$ ,  $I_{\bar{S}}(x)$  and  $F_{\bar{S}}(x)$  is

$$0^{-} \leq T_{\overline{s}}\left(x\right) + I_{\overline{s}}\left(x\right) + F_{\overline{s}}\left(x\right) \leq 3^{+}$$

To use neutrosophic set in the real life applications such as engineering and scientific problems, it is necessary to consider the interval [0, 1] instead of  $]^{O^-, 1^+}$  for technical applications.

Definition 2: A pair G = (V, E) is known as

- 1. Fuzzy graph if
- a)  $V = \{v_i : i \in I\}$  and  $T_1 : V \rightarrow [0, 1]$  is the association degree of  $v_i \in V$ .
- b) 
  $$\begin{split} & E = \left\{ \begin{pmatrix} v_i, v_j \end{pmatrix} : \begin{pmatrix} v_i, v_j \end{pmatrix} \in V \times V \right\} \text{and} T_2 \colon V \times V \to [0, 1] \text{ is} \\ & \text{defined as } T_2 \begin{pmatrix} v_i, v_j \end{pmatrix} \leq \min[T_1(v_i), T_1(v_j)] \text{ for all} \\ & \begin{pmatrix} v_i, v_j \end{pmatrix} \in E. \end{split}$$
- 2. Intuitionistic fuzzy graph if
- a)  $V = \{v_i : i \in I\}$ such as  $T_1 : V \to [0, 1]$  is the association degree and  $F_1 : V \to [0, 1]$  is the disassociation degree of  $v_i \in V$  subject to condition  $0 \le T_1 + F_1 \le 1$ .
- b) 
  $$\begin{split} & E = \left\{ \begin{pmatrix} v_i, v_j \end{pmatrix} : \begin{pmatrix} v_i, v_j \end{pmatrix} \in V \times V \right\} T_2 : V \times V \to [0, 1] \text{is the} \\ & \text{association degree and } F_2 : V \times V \to [0, 1] \text{ is the} \\ & \text{disassociation degree of } (v_i, v_j) \in E \text{ defined as} \\ & T_2 \big( v_i, v_j \big) \leq \min[T_1(v_i), T_1(v_j)] \text{ and } F_2 \big( v_i, v_j \big) \leq \\ & \max[F_1(v_i), F_1(v_j)] \text{subject to condition } 0 \leq T_2 + \\ & F_2 \leq 1 \text{ for all } (v_i, v_j) \in E. \end{split}$$
- 3. Single-valued neutrosophic graph if
- a)  $V = \{v_i : i \in I\}$  such as  $T_1 : V \to [0, 1]$  is the association degree,  $I_1 : V \to [0, 1]$  is the indeterminacy degree and  $F_1 : V \to [0, 1]$  is the disassociation degree of  $v_i \in V$  subject to condition  $0 \le T_1 + I_1 + F_1 \le 3$ .

b) 
$$\begin{split} & E = \{ \left( v_i, v_j \right) : \left( v_i, v_j \right) \in V \times V \} T_2 : V \times V \to [0, 1] \text{is the} \\ & \text{association degree, } I_2 : V \times V \to [0, 1] \text{ is the} \\ & \text{indeterminacy degree and } F_2 : V \times V \to [0, 1] \text{ is the} \\ & \text{disassociation degree of } \left( v_i, v_j \right) \in \text{Edefined as} \\ & T_2 \big( v_i, v_j \big) \leq \min[T_1(v_i), T_1(v_j)], \quad I_2 \big( v_i, v_j \big) \geq \max \end{split}$$

 $\begin{bmatrix} I_1(v_i), I_1(v_j) \end{bmatrix} \text{ and } F_2(v_i, v_j) \ge \max[F_1(v_i), F_1(v_j)] \\ \text{subject to condition} \quad 0 \le T_2 + I_2 + F_2 \le 3 \text{ for all} \\ (v_i, v_j) \in E.$ 

Example: The following figures 1(a, b, c) are the examples of FG, IFG and SVNG respectively.

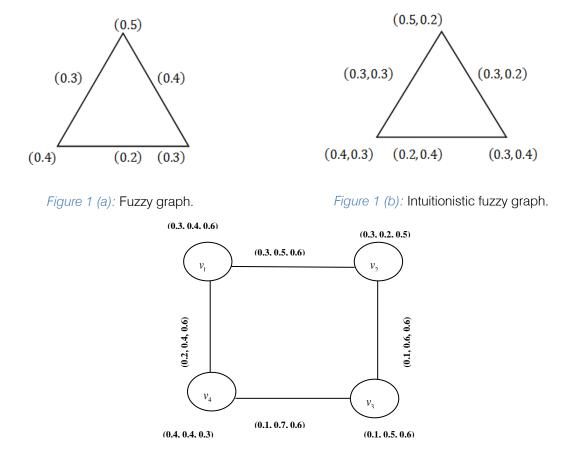


Figure 2 (c): Single valued neutrosophic graph.

### III. A NEUTROSOPHIC MOBILE NETOWRK MODEL

Computing the load of a given Telephone network is one of the major issue for the researchers to extract some useful information for descriptive analysis of carried or offered traffic. It used to measure by "Erlang Unit" which represents the average number of concurrent calls carried by the given telephone network. As for example a radio channel is busy at all time can be considered as load of 1 Erlang. Similarly, an office having two telephone operators and both are busy on each time. It means the office is having two Erlangs. It means the Erland unit represents the offered traffic value followed by average number of concurrent calls which is basically depends on call arrival rate,  $\lambda$ , and the average call-holding time (the average time of a phone call), h, given by: (https://en.wikipedia.org/wiki/Erlang\_(unit)).

 $E = \lambda h$  (1) Where *h* and  $\lambda$  are represented by the same

units of time (seconds and calls per second, or minutes and calls per minute). The problem arises when the user or expert want to analyze the instantaneous traffic to find the exact

want to analyze the instantaneous traffic to find the exact number of calls received, not received or uncertain due to some reasons to know the level of traffic, recording devices, or solving other security issues. In this case, characterizing the uncertainty and vagueness in telephone network based on its acceptation, rejection and indeterminacy is major problem. To solve this problem current paper introduces a mathematical representation of telephone network using SVNGs where (T, I, F) can further be divided into some situations as given below:

T can be considered as received calls and is divided into subcases $[T_1, T_2, ..., T_n]$  where  $T_1$  represents

calls coming from a saved number and  $T_2$  represents calls made from some unknown numbers or these can be calls from family member or from friend's circle or from unknown number etc.

*I* can be considered as calls which couldn't be answered due to many reasons  $[I_1, I_2, I_3, ..., I_n]$  represents calls not attended due to driving, busy schedule or meeting or incoming call is from unknown number or any other reason.

F represents those calls which are rejected due to numerous reasons such as  $[F_1,F_2,F_3,\ldots F_n]$  stand for

rejected calls as incoming call is from unknown number or due to hate or behavior of caller etc.

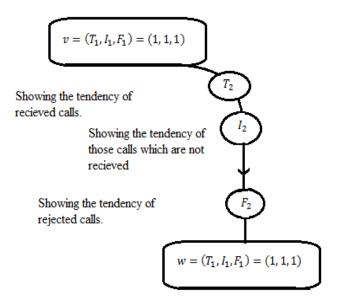
It is clear from the above explanation that in NMNM, all possibilities can be described effectively. Such a model based on SVNGs described uncertain situation better than crisp graphs or fuzzy graphs or intuitionistic fuzzy graphs due to diverse nature of the NS theory. Moreover, it should be noted that in this network the total number of incoming calls is equal to T + I + F denoted by *S*.

The value of Truth, neutral and falsity membership grades can be calculated as

$$\left(\frac{\text{No. of calls attended}}{S}, \frac{\text{No. of calls left unattended}}{S}, \frac{\text{No. of calls rejected}}{S}\right)$$
(2)

where S is the total number of incoming calls.

Neutrosophic mobile network model is presented in the following figure 3.



*Figure 1:* Neutrosophic Mobile Network Model

The figure 3 represents a neutrosophic mobile network model. Using the formula (2), the values of  $T_2, I_2, F_2$  changes in different situations. This value becomes (0,1,0) when no calls is received and it becomes (0,0,1) when all calls are rejected.

The following example illustrate NMNM in a better way.

*Example 1:* Let us suppose 100 calls came on a mobile at end of the day and described in form of following information:

- 60 calls were received truly among them 50 numbers are saved and 10 were unsaved in mobile. In this case these 60 calls will be considered as truth membership i.e. 0.6.
- 2. 30 calls were not-received by mobile holder. Among them 20 calls which are saved in mobile contacts were not received due to driving, meeting, or phone left in home, car or bag and 10 were not received due to uncertain numbers. In this case all 30 not

received numbers by any cause (i.e. driving, meeting or phone left in home) will be considered as Indeterminacy membership i.e. 0.3.

3. 10 calls were those number which was rejected calls intentionally by mobile holder due to behavior of those saved numbers, not useful calls, marketing numbers or other cases for that he/she do not want to pick or may be blocked numbers. In all cases these calls can be considered as false i.e. 0.1 membership value.

The above situation can be represented as:

- neutrosophic set: (0.6, 0.3, 0.1)
- or hesitant neutrosophic set: ({0.5, 0.6}, {0.2, 0.3}, {0.1}) or interval valued neutrosophic set: ([0.5, 0.6], [0.2, 0.3], [0.1, 0.1])

#### IV. Algorithm

In this section, an algorithm is proposed describing the flow of NMNM. Here a network of some neutrosophic mobile phones is assumed and the quantity of received, not attended and rejected calls is expressed in the form of single-valued neutrosophic numbers. The NMNM is not limited to store the data of small networks but it can be applied to large networks as well. It is assumed that the number of incoming calls received or not received or rejected could be unlimited in this case. In order to calculate the membership grades of T, I and F, formula given in(2) could be of use. The edges in NMNM enables us to get the percentage of calls attended, ignored or rejected at any instant between two mobile numbers. To enable the caller for making or receiving unlimited number of calls, we must assign a neutrosophic number (1, 1, 1) to each vertex.

- Let  $v_j = (1, 1, 1)$  and  $v_k = (1, 1, 1)$  be two vertices representing two mobile phone numbers.
- $e_{jk} = (T_{jk}, I_{jk}, F_{jk})$  be the edge of  $v_j$  and  $v_k$ .
- Let *S* denote the number of all calls between two neutrosophic mobile numbers.
- $T_{jk} = \frac{number of calls received}{c}$
- $I_{jk} = \frac{S}{S}$ •  $I_{ik} = \frac{number of calls left unattended}{S}$

$$s I_{jk} = s$$

This can be written as following propositions:

Let us suppose, total number of all calls between two neutrosophic mobile number =s, m= total number of calls received, n-total number of calls rejected then the number of unattended calls are (s-m-n). This can be written as  $\left(\frac{m}{s}, \frac{s-m-n}{s}, \frac{n}{s}\right)$  neutrosophic number for determining the n<sup>th</sup> call.

Initially one call is made and received then truth value is  $\frac{1}{1} = 1$ , indeterminacy value is 0, falsity value is 0. In case two calls are made and received then too truth value is  $\frac{2}{2} = 1$  and so on...

If two calls are made and 1 is received and 1 ignored, then truth is  $\frac{1}{2} = 0.5$  and indeterminacy is  $\frac{1}{2} = 0.5$  so we may say that 50% calls are received and 50% are ignored. If 3 calls are made and number of received, ignored and rejected calls are 1 so we have (0.33, 0.33, 0.33) which make sense that 33% calls are received, 33% calls are ignored and 33% calls are rejected. Similarly, the algorithm works for n<sup>th</sup> calls.

The algorithm proposed here explain every possibility that might be happen in a mobile network proving the worth of SVNGs as the most suitable tool for modeling such type of network.

### v. Flowchart

A flowchart below described the NMNM step by step. It is assumed here that the total number of call could possibly be received or ignored or rejected is 100 (For the sack of simplicity). Here it is also assumed that initially the number of phone calls made so far is zero. In other words, it may be assumed that initially there is no edge between two nodes  $v_{j}$  and  $v_{k}.$  The illustrated flowchart is described as follows:

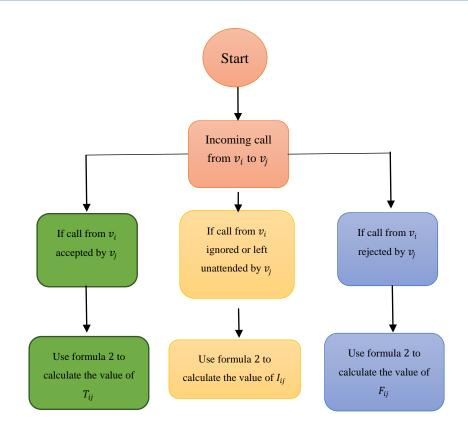


Figure 2: Flow chart describing algorithm of NMNM

In this flow chart, we keep the number of calls limited to 100 but in large networks or in real-life this number of calls cannot be restricted to 100. So, one may set the desired range of calls by their own consent. vertices of SVNGs. The following table 1 describe the calling data (total number of calls, received calls, calls not attended and rejected calls) of these three peoples.

### VI. Illustrated Example

Consider a network of three people connect to each other via mobile phones which are represented by

Pair	Total calls	Received calls	Not attended calls	Rejected calls	Corresponding Edge
John-Aslam	24	15	5	4	(0.625, 0.208333, 0.166667)
Aslam-Chris	15	7	5	3	(0.466667, 0.3333, 0.2)
Chris-Aslam	19	15	4	0	(0.789474, 0.210526, 0)
Chris-John	5	0	5	0	(0, 1, 0)
John-Chris	8	4	3	1	(0.5, 0.375, 0.125)

T-1-1- 1	: Specif	dia a the a	111.		- f -	
I ADIA I	SDecir	vina the	callind	nara	OT A	aroun
TUDIC I	· Opcon	ying the	, caming	uala	or a	group

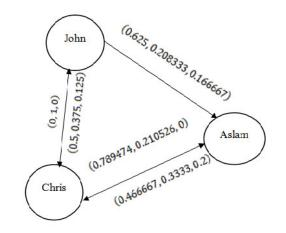


Figure 3: A network of people connected via mobile numbers

In this example, a network of finite number of people is illustrated. The edges in this network is in the form single-valued neutrosophic numbers showing the percentage of number of calls received, left unattended or rejected. The Figure 5 shows that maximum true calls happens among Chris and Aslam due to maximal true membership-values, minimum indeterminacy and minimum falsity membership-values when compared to others. Similarly, other information can be extracted from the proposed method.

### VII. Some Special Circumstances and Significance of Neutrosophic Mobile Network Model

In this part of the article, some special cases are listed to extract meaningful information from the proposed method. It is discussed how proposed model is capable of dealing with such kind of situations. This is done in the following way:

*Question 1:* Is there any difference between saved and unsaved numbers? Did it influence the membership?

Answer: The answer to this question should be of the following form:

When both saved and unsaved numbers are

- *Received:* Then truth valued is increased by an amount.
- Left Unattended: Then indeterminacy values in increased by an amount.
- *Rejected:* Then falsity value is increased by an amount.

So saved and unsaved numbers are treated equally in such scenario. But In case the number is saved most probably the holder knows the person and pick the phone or reject it most of time. However, when number is unsaved then many times holders do not want to pick which affects indeterminacy membershipvalues a lot. *Question 2:* How the proposed model deals with marketing numbers as they are important some time while some other time they are meaningless.

Answer: We have introduced a unique scenario to understand the telephone network using single-valued neutrosophic set and its properties as a first basic algorithm when none of the approaches are exists in this regard. Of course, we can control this issue by two cases. The first way is when we do not know that the incoming call is marketing call so it may be rejected or ignored. In second case, when we want to pick the same marketing call in some other time then the number can be saved in the phone as useful number. In this case the first time its membership-values will affect the indeterminacy or falsity value whereas in second case it affects the truth membership-values.

*Question 3:* When a person is in comma, then all calls on his/her mobile shall be left unattended similarly when a person is kidnapped, then all calls on his/her mobile gets rejection. How the proposed method explains such situation?

*Answer:* This is an impressive question towards one of the useful applications of our motive to introduce neutrosophic set in telephone network.

We will first try to understand the first case that is Coma means holder is in the operating system. In this case the call may go but holder cannot pick it due to uncertainty. Hence all the incoming call on holder's mobile will be unreceived (not rejected only unreceived) which can be clearly shown by (0, 1, 0). For example, suppose 10 calls came on to his/her mobile and are left unattended.... i.e. s = 10, m = 0 and n = 0. Then

$$\left(\frac{m}{s}, \frac{s-m-n}{s}, \frac{n}{s}\right) = \left(0, \frac{10-0-0}{10}, 0\right) = (0, 1, 0)$$

Now we can understand the case of kidnapping. In this case, the call can be rejected by kidnapper or switch off the phone. It is well known that the kidnapper will not pick the phone or allow to ring the

bell several times to understand the location. Hence all calls will be rejected and can be represented as (0, 0, 1) for all time. For example, if 10 calls made and rejected. Then  $n = 10, s = 10. \left(\frac{0}{10}, \frac{10-0-10}{10}, \frac{10}{10}\right) = (0, 0, 1).$ 

Hence the proposed NMNM can deal with every possibility than one my face. It shows its significance in extracting some meaningful information from mobile network based on their calls received and rejected. The analysis derived from the proposed method will be helpful in making an intelligent system.

In this article, the mobile network is discussed in the environment of SVNGs. It is observed that such a network cannot be established by ordinary FSs i.e. by FGs as FS theory only deals with association degree. Similarly, such a network is difficult to establish in the environment of IFS theory as it describes the association and dissociation degree of elements but in mobile network models we face several types of situations as described earlier. Therefore, the space of SVNG is so far, a best tool for describing such type of situation and for establishing a mobile network model.

### VIII. Conclusion and Discussion

In this article, a method for information analysis in mobile network model is described using SVNGs, known as NMNM for precise representation of instantaneous traffic in an alternative way when compared to Erlang Number. The proposed method also describes the structure of FSs and IFSs to make it less resourceful in establishing such type of network for extracting some useful information. A mathematical proposition is also derived for restructuring the SVNGs to represent the received, un-received as well as uncertain calls when compared for depth analysis. The proposed NMNM model is explained using an illustrative example for better understanding. However, the analysis derived from the proposed method is not implemented in any real data sets. To solve this problem in near future the author will focus on comparative study of the proposed method.

### Acknowledgements

The authors are very grateful to the chief editor and reviewers for their comments and suggestions, which is helpful in improving the chapter.

### **References** Références Referencias

- 1. https://www.anrt.ma/sites/default/files/publications/e nquete\_tic\_2016\_fr.pdf
- 2. https://encrypted.google.com/patents/CN10110236 2A?cl=en
- Harary F, "Graph Theoretic Methods in the Management Sciences."Management Science 5, (1959): 387–403.

- 4. Harary F and Norman R. Z, "Graph Theory as a Mathematical Model in Social Science." Ann Arbor, Mich., Institute for Social Research, 1953.
- Shirinivas S. G, Vetrivel S and Elango N. M, "Applications of graph theory in computer science an overview." International Journal of Engineering Science and Technology, 2(9), (2010): 4610-4621.
- 6. Harary F and Ross I. C, "The Number of Complete Cycles in a Communication Network." Journal of Social Psychology 40, (1953): 329–332.
- 7. Ross I. C and Harary F, "A Description of Strengthening and Weakening Members of a Group.", Sociometry22,(1959):139–147.
- Kiss A, "An application of fuzzy graphs in database theory, Automata, languages and programming systems." (Salgotarjan 1990) Pure Math, Appl. Ser. A, 1, (1991):337–342.
- 9. Keller A. A, "Graph theory and economic models: from small to large size applications." Electronic Notes in Discrete Mathematics 28(2007): 469-476.
- 10. Zadeh L. A, "Fuzzy Sets." Information and Control 8, (1965): 338–353.
- 11. Kaufmann A, "Introduction a la Theorie des sonsensembles flous. 1, Masson Paris, (1973): 41–189.
- Rosenfeld A, "Fuzzy graphs." In: L. A. Zadeh, K. S. Fu, M. Shimura, Eds., Fuzzy Sets and Their Applications, Academic Press, (1975):77–95.
- Ding B, "A clustering dynamic state method for maximal trees in fuzzy graph theory." J. Numer. Methods Comput. Appl. 13, (1992):157–160.
- 14. Bezdek J. C and Harris J. D, "Fuzzy partitions and relations an axiomatic basis for clustering." Fuzzy Sets and Systems 1(1978):111–127.
- Yeh R.T and Bang S.Y, "Fuzzy relations, fuzzy graphs, and their applications to clustering analysis." In: L. A. Zadeh, K. S. Fu, M. Shimura, Eds., Fuzzy Sets and Their Applications, Academic Press, (1975):125–149.
- 16. Matula, D. W, "k-components, clusters, and slicings in graphs." SIAM J. Appl. Math. 22(1972): 459–480.
- 17. Mordeson J. N and PengC-S, "Fuzzy intersection equations." Fuzzy Sets and Systems 60, (1993): 77–8.
- Liu W. J, "On some systems of simultaneous equations in a completely distributive lattice." Inform. Sci. 50, (1990):185–196.
- Kóczy L. T, "Fuzzy graphs in the evaluation and optimization of networks." Fuzzy Sets and Systems 46, (1992): 307–319.
- 20. Takeda E and Nishida T, "An application of fuzzy graph to the problem concerning group structure." J. Operations Res. Soc. Japan 19, (1976): 217–227.
- 21. Mordeson J. N and Nair P. S, "Applications of Fuzzy Graphs." In: Mordeson J.N., Nair P.S. (eds) Fuzzy

Graphs and Fuzzy Hypergraphs. Studies in Fuzziness and Soft Computing, 46, 2000, Physica, Heidelberg

- 22. Xu J, "The use of fuzzy graphs in chemical structure research." In: D.H. Rouvry, Ed., Fuzzy Logic in Chemistry, Academic Press, (1997): 249–282.
- 23. Neumann T. "Routing Planning as An Application of Graph Theory with Fuzzy Logic."TransNav, the International Journal on Marine Navigation and Safety of Sea Transportation, 10(4), 2016.
- 24. Myna R. "Application of Fuzzy Graph in Traffic." International Journal of Scientific & Engineering Research, (2015):1692-1696.
- 25. AtanassovK., "Intuitionistic fuzzy sets." Fuzzy Sets and Systems, (1986): 87–96.
- 26. AtanassovK.,"On intuitionistic fuzzy set theory." Springer, Heidelberg (2012).
- 27. ParvathiR., KarunambigaiM. G., "Intuitionisticfuzzy graphs." Computational Intelligence, Theory and Applications (book), 139-150.
- 28. Chen S. M, Randyanto and Cheng S. H, "Fuzzy queries processing based on intuitionistic fuzzy social relational networks." Information Sciences 327, (2016): 110-24.
- 29. Karunambigai M. G, Akram M, Sivasankar S and Palanivel K, Int. J. Unc. Fuzz. Knowl. Based Syst. 25, (2017): 367-383.
- Karthick, P and Narayanamoorthy S, "The Intuitionistic Fuzzy Line Graph Model to Investigate Radio Coverage Network, International Journal of Pure and Applied Mathematics 109 (10):2016, 79-87.
- Mukherjee S, "Dijkstra's algorithm for solving the shortest path problem on networks under intuitionistic fuzzy environment." Journal of Mathematical Modelling and Algorithms, (2012):1-5.
- 32. Smarandache F, "Neutrosophic set a generalization of the intuitionistic fuzzy set." Granular Computing, 2006 IEEE International Conference, (2006): 38–42.
- Wang H, Smarandache F, Zhang Y and Sunderraman, "Single valued Neutrosophic Sets."Multisspace and Multistructure4, (2010): 410-413.
- Broumi S, Talea M, Bakali A andSmarandache F, "Single Valued Neutrosophic Graphs." Journal of New Theory10, (2016): 86-101.
- Broumi S, Talea M, Smarandache F andBakali A, "Single Valued Neutrosophic Graphs: Degree, Order and Size." IEEE International Conferenceon Fuzzy Systems (FUZZ),(2016):2444-2451.
- Naz S, Rashmanlou H, Malik M. A. "Operations on single valued neutrosophic graphs with application." Journal of Intelligent & Fuzzy Systems, 32(3), (2017):2137-2151.

- 37. Ye J, "Single-valued neutrosophic minimum spanning tree and its clustering method." Journal of intelligent Systems, 23(3), (2014):311-324.
- 38. Broumi S, Talea M, Bakali A, Smarandache F, Kumar P. K, "Shortest path problem on single valued neutrosophic graphs."InNetworks, Computers and Communications (ISNCC), 2017 International Symposium on 2017 May 16, 1-6. IEEE.
- Akram M, Shahzadi G, Operations on single-valued neutrosophic graphs, J. Uncertain Syst, 11(1), (2017):1-26.
- 40. Akram M, "Single-valued neutrosophic planar graphs." International Journal of Algebra and Statistics, 5(2) (2016):157-67.
- 41. Hamidi M, Saeid A. B, "Accessible single-valued neutrosophic graphs." Journal of Applied Mathematics and Computing (2017):1-26.
- 42. Broumi S, Smarandache F, Talea M and Bakali A," An Introduction to Bipolar Single Valued Neutrosophic Graph Theory." Applied Mechanics and Materials, 841 (2016):184-191.
- Singh P. K., "Three-way fuzzy concept lattice representation using neutrosophic set."International Journal of Machine Learning and Cybernetics8(1),(2017):69-79
- 44. Broumi S., Dey A., Bakali A., Talea M., Smarandache F., Son L. H., KoleyD.,"Uniform Single Valued Neutrosophic Graphs." Neutrosophic Sets and Systems 17, (2017): 42-49. http://doi. org/10.5281/zenodo.1012249.
- Broumi S., Bakali A., Talea M., Smarandache F., "Isolated Single Valued Neutrosophic Graphs." Neutrosophic Sets and Systems, vol. 11, (2016):74-78.doi.org/10.5281/zenodo.571458
- Shah N., Broumi S., "Irregular Neutrosophic Graphs." Neutrosophic Sets and Systems 13, (2016):47-55.doi.org/10.5281/zenodo.570846
- 47. Shah N., "Some Studies in Neutrosophic Graphs." Neutrosophic Sets and Systems 12, (2016):54-64.doi.org/10.5281/zenodo.571148.
- Shah N., Hussain A, "Neutrosophic Soft Graphs." Neutrosophic Sets and Systems11, (2016):31-44.doi.org/10.5281/zenodo.571574.
- Malik M. A., Hassan A., Broumi S., Smarandache F.," Regular Single Valued Neutrosophic Hypergraphs." Neutrosophic Sets and Systems 13, (2016):-18 23.doi.org/10.5281/zenodo.570865
- 50. Smarandache F., "Neutrosophy. Neutrosophic Probability, Set, and Logic", ProQuest Information & Learning, Ann Arbor, Michigan, USA, (1998) 105 pages
- 51. Singh P.K., `Interval-valued neutrosophic graph representation of concept lattice and its ( $\alpha$ ,  $\beta$ ,  $\gamma$ )-

decomposition'', Arabian Journal for Science and Engineering, 43(2)(2018):723-740, doi: 10.1007/s 13369-017-2718-5

52. Singh PK, ``m-polar fuzzy graph representation of concept lattice'', Engineering Applications of Artificial Intelligence, 67(2018): 52-62, https://doi. org/10.1016/j.engappai.2017.09.011



GLOBAL JOURNAL OF COMPUTER SCIENCE AND TECHNOLOGY: E NETWORK, WEB & SECURITY Volume 18 Issue 2 Version 1.0 Year 2018 Type: Double Blind Peer Reviewed International Research Journal Publisher: Global Journals Online ISSN: 0975-4172 & Print ISSN: 0975-4350

## Multiband Antennas Design Techniques for 5G Networks: Present and Future Research Directions

## By Vibha Rajnag & Mrinal Sarvagya

Abstract- With the development of wireless communication system has demanded compact wireless devices that allow more space to integrate the other electronics components. Advancement in technology creates challenges in implementing antenna for multiple RF band with a wide range of frequencies. With the advancement of optimization technique we can improve the antenna design as well as provide us the motivation of analyzing the existing studies in order to categorize and synthesize them in a meaningful manner. The objective of this paper contributes in two ways. First, it provides the research and development trends and novel approaches in design of multiband MIMO, smart reconfigurable and defected ground structure (DGS) antenna techniques for wireless system. Secondly, it highlights unique design issue reported in literature. The proposed paper aim is filling the gap in the literature and providing the researcher a useful reference.

Keywords: multiband MIMO, smart reconfigurable, integrated components, printed slots, fractals.

GJCST-E Classification: C.2.1



Strictly as per the compliance and regulations of:



© 2018. Vibha Rajnag & Mrinal Sarvagya. This is a research/review paper, distributed under the terms of the Creative Commons Attribution-Noncommercial 3.0 Unported License http://creativecommons.org/licenses/by-nc/3.0/), permitting all non-commercial use, distribution, and reproduction inany medium, provided the original work is properly cited.

## Multiband Antennas Design Techniques for 5G Networks: Present and Future Research Directions

Vibha Rajnag <sup>a</sup> & Mrinal Sarvagya <sup>o</sup>

Abstract- With the development of wireless communication system has demanded compact wireless devices that allow more space to integrate the other electronics components. Advancement in technology creates challenges in implementing antenna for multiple RF band with a wide range of frequencies. With the advancement of optimization technique we can improve the antenna design as well as provide us the motivation of analyzing the existing studies in order to categorize and synthesize them in a meaningful manner. The objective of this paper contributes in two ways. First, it provides the research and development trends and novel approaches in design of multiband MIMO, smart reconfigurable and defected ground structure (DGS) antenna techniques for wireless system. Secondly, it highlights unique design issue reported in literature. The proposed paper aim is filling the gap in the literature and providing the researcher a useful reference.

*Keywords:* multiband MIMO, smart reconfigurable, integrated components, printed slots, fractals.

### I. INTRODUCTION

he development of wireless communication technology such as computer, cellular technology, Person Area Network for remote regeneration and observing of surroundings information has demanded for antenna suitable to operate with dual or multiband characteristics in wireless communication devices. Broadband Antenna in wireless communication area has demanded the design of antennas that must operate effectively over a wide range of frequencies. Concurrently, Multiband antennas are required for mobile communication technology which operates in frequency different ranges. The design and development of antenna should be in the compact size in order to offer more space to integrate other electronics components for reduction of volume of the wireless communication system. The integration of broadband, Multiband antennas with frequency reconfigurability is based on P-I-N diode, Material, Optical switch, Mechanical movement based. This is the most challenging scenario for deploying the antenna for desired frequency. In addition, Use of defected ground structure, Use of Metamaterial with high quality factor for antenna miniaturization is required [1] [2].

The new frequency band are require to cover some communication system with improved data rate as they need to operate on a new band multiband MIMO antennas are required. To overcome the global bandwidth shortage in today's wireless cellular networks, the fifth-generation (5G) communication system is expected to utilize millimeter-wave bands [3], which have a large amount of available spectrum. Several measurements have demonstrated the promise of orders of magnitude greater bandwidths combined with further gain via beam forming and spatial multiplexing from multi-element antenna arrays [4]. As a result, designing an optimal antenna for millimeter-wave beam forming could be an important step for realizing 5G wireless cellular networks. Although there are different beam forming techniques [6], so far, the active-phased array [7], [8] is the most popular beam forming technology. Consequently, millimeter-wave phased-array antennas have recently drawn increased attention.

The objective of this paper is to provide an idea of current research and development trends and novel approaches in the design and analysis of MIMO multiband, reconfigurable, defected ground structure and metamaterial antennas for 5G wireless applications. The purpose of this paper is to fill the research gap in the literature and providing the researcher to analyze the existing studies and future challenges.

#### a) Contributions

The design idea and methodology of various Multiband MIMO technology, reconfigurable and DGS antenna has been described operating at short range communication and multiband antenna covering different frequencies in one wireless device playing an important role to target low profile, small and multiple antennas.

- Overview of the current research trends and novel approaches used in design of multiband, frequency reconfigurable and DGS antennas is provided.
- The key ideas that will help researchers in identifying the research gaps present in the literature are presented.

To disentangle the idea of present and future research trends toward different wireless applications

Author α: e-mail: vibharajnag@gmail.com

this paper is organized as follows. In section II the research domain and design approach for various wireless communications has been provided. Section III reviews the different literature based on their mechanism. Section IV highlights the conclusion with the future research suggestions to improve the design as well as results of the antenna.


### II. ANTENNA DESIGN TECHNIQUES

### a) Multiband MIMO Antenna

Due to requirement of multiband antenna to cover number of applications for wireless system in less space the multiband MIMO Antenna Technology demand is getting increased for current 4G and future 5G. To design the antenna is not the easy task, but always special modification or shape combination should be implemented or proper optimization is required to get the multiband frequency range. 5G network will highly depend upon MIMO systems as it demands limited space as well as less cost. To meet all these requirement multiband MIMO antennas can be obtained by these methods.

### i. Insertion of Parasitic elements


Parasitic elements can be used to enable virtual rotation of the antenna. The insertion of parasitic elements in MIMO array antenna will reduce the mutual coupling. The parasitic element is placed at distance  $\lambda/64$  to the active element to avoid power loss. We have possibility to keep short circuited/open circuited parasitic elements shown in the figure 1.



## *Fig. 1:* Multiband MIMO with Insertion of parasitic element [9].

### ii. Use of Slots

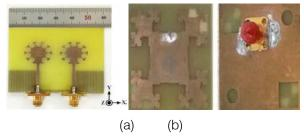
In Multiband MIMO with the use of slot the Slot is a cut in the patch antenna to improve the bandwidth. As the current flow in the circuit the patch can be represent as the LC circuit. As the current flows around the slot, the length of the current path is increased. The two resonant circuits couple together and form a wider bandwidth. The effect of slot is different at different resonance frequency hence multiband frequencies will be obtained [11] shown in Figure 2 respectively.



*Fig. 2:* Illustration of integrated MIMO antenna design (a) top view (b) bottom view [10] (c) top view (d) bottom view [11].

### iii. Use of Fractal

Fractal antenna often multiband properties when they radiate and zoom in on a fractal object it will look similar or exactly like the original shape. Such antenna could be used to improve the functionality of modern wireless communication system. Fractal can be used in two ways to enhance antenna design. The first method is in design of miniaturized antenna elements. The second method is to use the self similarity in the geometry to blue print antennas which are multiband or resonant over several frequency bands. Small antennas are of prime importance because of the available space limitation on device and the oncoming deployment and multi input multi output (MIMO) system. However the classical small antenna suffers from insufficient performance. Fractal geometry provides the solution by designing compact and multiband antenna in most efficient and sophisticated way. There are many fractal geometries available like Sierpenski Carpet, Sierpenski Gasket, Koch Fractal Loop, Hilbert Curve and Contor Set. The fractal antenna with Decagon and Koch geometry illustrated in figure 3 (a) and (b).



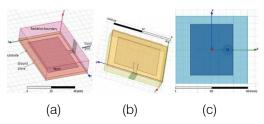
*Fig. 3:* (a) Decagon fractal MIMO antenna [18] (b) square patch antenna [19].

### iv. Feeding Methods

Selection of feeding techniques depends upon how much power is transferred by feed line to the radiating patch. Power transferred depends upon the impedance matching. Feeding technique can be classified into two techniques one with contacting and other with non –contacting. In contacting, radiating patch is directly given the feed as by Microstrip line. In non –contacting, power is transferred by electromagnetic coupling between radiating patch and the feed line.

### Contacting Feed

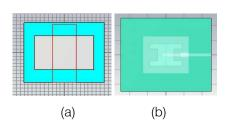
- Microstrip Line Feed- A microstrip feed uses a transmission line to connect the radiating patch to receive or transmit circuitry. A microstrip line feed is generally used in two configurations namely Directly fed (a) and Inset feed (b) as shown in the Figure 4.
- Coaxial Probe Feed- In coaxial feed there are two conductors, inner conductor is connected to the patch and the outer is attached to the ground.. A coaxial feed antenna is illustrated in Figure 4 (c).



*Fig. 4:* Microstrip Direct feed (a) Inset Feed (b) Coaxial Feed [20].

### Non-Contacting Feed

- Aperture Coupling Feed The feed line is coupled to the patch through a slot in the ground plane. An aperture feed antenna is illustrated in Figure 5 (a).
- Proximity Coupling Feed-. The feed line is in between the two substrates and the radiating patch is on top of the upper substrate, it eliminates spurious feed radiation and provides very high bandwidth A proximity coupled feed antenna is illustrated in Figure 5(b).



*Fig. 5:* Aperture Coupling feed [21] (a) Proximity coupling feed (b) [22].

### b) Smart Reconfigurable

Smart Reconfigurable technique improves the previous approaches by modifying dynamically its frequency and radiation pattern properties in a controlled and reversible manner so that its behavior can be changed by reconfiguration and it allow to operate on multiple frequency bands. Polarization reconfigurability or hybrid antenna received much attention as it can fulfill demand for low profile antennas for different services in just single terminal. The techniques that can be used for reconfigurability in antennas are many such as by using active switches based on micro electro mechanical systems (MEMS) [23], PIN diodes [24]-[25], varactor diode using photoconductive switch ,doing some change in structure and alteration in material . A reconfigurable antenna can be classified into varies category based on switching network used given below in Figure 6:

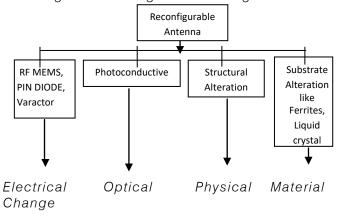



Fig. 6: Reconfigurable antenna various techniques.

### i. Electrically Reconfigurable Antennas

RF MEMS are new revolution in microelectronics. RF MEMS, PIN diode and varactor diode work in the form of open and closed switch in the antenna structure and redistribute the surface current path.




*Fig.* 7: (a) Antenna with MEMS switches [26] (b) reconfigurable antenna using PIN diode [27].

Saber Soltani et al [26] an antenna design with fabricated model is shown in Figure 7(a) in which the antenna geometry consist of four slot antenna and two slots of antenna are made reconfigurable by embedded MEMS switches. The MEMS switches reduce antenna efficiency to around 45%. In [24] frequency reconfigurability was achieved using PIN diode installed into the patch. The slot is then loaded with a single PIN diode. The switching of PIN diode creates open and short circuits resulting in resonant frequency shift. The antenna operates at ISM band when the switch is ON and at WLAN band when the switch is OFF as shown in Figure 7(b). In [28] this concept tuning of the two resonant frequencies is realized by varying the effective electrical length of the slot arms by embedding varactor diodes across the slots.

### ii. Optically reconfigurable Antenna

An optically reconfigurable antennas uses lasers which incident on semiconductor materials like silicon, gallium arsenide. An optically shorted stub frequency reconfigurable antenna is illustrated in Figure 8. Sarang Pendharker et al. [29] achieved multifrequency switching of the patch by using three photoconductive switches.



*Fig. 8:* Optically shorted stub-loaded frequency-switching patch antenna [29].

#### iii. Physically Reconfigurable Antennas

By physical alteration of the radiating structure of the antenna, reconfigurability can be achieved. It has some disadvantages like antenna size increases, the tuning speed is very less, and that is why it cannot be used in cognitive radio system. Y Tawk et al. [30] in this frequency reconfigurability achieved by the three antennas which reconfigures based on its operating frequency or radiation pattern based on a physical movement of some of its radiating parts. The antennas vary from a frequency reconfigurable quadrifilar helix to a frequency reconfigurable sector monopole as well as a radiation pattern reconfigurable patch.

### iv. Smart Materials Based Reconfigurable Antenna

Materials for example liquid crystals or ferrites are used in making substrate which can change its characteristics. A Double Negative (DNG) material with negative permittivity and negative permeability is used for this reconfigurable antenna. The metasurface design is proved to be a metamaterial with negative refractive index, as both relative permittivity and relative permeability are observed to be negative in the desired frequency range to achieve frequency reconfigure ability [31].

#### c) Defected Ground Structure

Defected Ground Structure referred to Slots or defects integrated on the ground plane of microwave planar circuits. Using DGS in antenna design leads to


© 2018 Global Journals

size reduction, gain or bandwidth enhancement. DGS opens a door to microwave researchers of a wide range of applications like miniaturization, multiband performance, bandwidth and gain enhancement, mutual coupling suppression between two elements, higher mode harmonics suppression, cross-polarization suppression, notched band creation, and circular polarization achievement.

There are different configurations have been explored below:

#### i. Multiband Circularly Polarized DGS Antenna

Multiband frequency operations can be achieved by Circular polarized antennas. The multiband circular polarized antenna can integrate various frequency bands in a single antenna and cover many wireless applications on single platform. The multiband circular antenna can also be used with microstrip antenna in order to achieve small size, less weight and low cost. Jay et al. implemented Defected ground structures (DGSs) under the feed lines for circular polarization of the patch antenna [33]. Jieh-Sen Kuo et al. achieved circular Polarization using a novel approach of the gain-enhanced microstrip antenna with three triangular slots in the ground plane [34] shown in Figure (a) and (b). Similarly with integration of the DGS, return loss bandwidth enhanced by 64% in multilayered antenna [36].




## Fig. 9: Multiband Compact CP Antenna with DGS [34].

### ii. Fractal Defected Ground Structure (FDGS)

Fractal DGS is used to reduce the mutual coupling between microstrip antenna elements, but it has never been used to design CP microstrip antenna. FDGS will increase the Cross polarization XP level further more compared to the conventional DGSs. The increased XP level has almost the same magnitude as that of the main polarization level, which contributes to the design of the CP microstrip antenna. DGS provided more efficient size-reduction of the microstrip structure and better bandgap characteristics than the dumbbell-shaped DGS [38]. Kun Wei et al. achieved miniaturization using FDGS and mutual coupling is reduced between coplanar spaced microstrip antenna elements [39].

Zheng-lin Wen et al. [41] the geometry of the Koch FDGS has high frequency selectivity and a sharp cutoff response that can be achieved in only use of 1 or 2 unit cells. Koch FDGS with 2 unit cells has a more compact size and operates over an insertion loss of less than 1 dB and the rejection is better than 40 dB. The Koch FDGS geometry possesses several degrees of freedom, compared to a traditional dumbbell defected ground structure, that can be exploited to achieve further size reduction, better pass band rejection, and a larger stop band extension antenna is illustrated in Figure10 (a) and (b).



*Fig. 10:* Fabricated Koch FDGS with 2 cascaded resonators. (a) Bottom side (DGS). (b) Top side (microstrip transmission line) [41].

### III. CRITICAL REVIEW OF LITERATURE

This section presents a critical review of the multiband MIMO, Smart Reconfigurable and DGS based antenna techniques used for next generation wireless communication for 5G networks. This paper contains the various methodology used earlier by researchers in the field of antenna designs. The aim of this paper to make knowledge of the various techniques used in designing of antennas and to fill the gap in literature for improving the current methodologies in depth which will be a major contribution for modern wireless communication in all aspects .

### a) Critical Review of Multiband MIMO

SI.	Ref	Year	Focus of Study and Remark
1	[42]	[2017]	A design with multiple element of PIFA MIMO antenna has been proposed operating at 28 GHz which is good candidature for 5G .Gain is improved due to the insertion of parasitic elements. However, isolation between the antenna elements is poor, which makes the design more complex and the design also affect the resonant frequency.
2	[43]	[2017]	This paper aim is to design the MIMO 8×8 microstrip antenna with 2 H-slot rectangular patches array with 5G radio access system at frequency range 14.5 to 15.25 GHz. However, dealing with MIMO, there will be great challenge that is mutual coupling here it is affecting the antenna

			performance, the value of mutual coupling min -21.311 and max - 65.072.
3	[13]	[2013]	This paper presents a multiband MIMO antenna which is operating at 0.77 GHz, 2 GHz and 2.45 GHz frequency bands and limited to three frequencies .However the size of the antenna is 50x110x0.8 mm3 and it is limited to LTE and WiMAX not suitable for 5G communications.
4	[10]	[2016]	The geometry of the proposed two MIMO antenna systems, one covering 4G bands and the other covers a potential 5G band. The 4G MIMO antenna systems consists of two elements ANT-1 and ANT-2 and the 5G MIMO antenna systems uses a 1*2 antenna array for each port ANT-3 and ANT-4. However Proper selection of radii of the slots to control the stop band frequencies.
5	[44]	[2014]	The proposed antenna is designed for multiband MIMO wireless communication using fractal Minkowski island curve and Koch curve. However, for the iterations higher than the second, the reduction of operating frequency is not achievable since the antenna design becomes quite complicated and its fabrication is difficult. There is difference in gain measured and simulated results due to different surface current.

1111 SI. no	Ref	Year	Focus on study and Remark
1	[45]	[2016]	In this paper frequency reconfigurable antenna is presented from wideband to multiband. Using two ideal switches antenna is operating in wideband or multiband. However, the measured gains are lower than the simulated gain presumably due to cable and free space losses that occur during the gain measurement process.

2	[14]	[2014]	The presented antenna is Miniaturization and multiband operation is obtained by the reconfigurable UWB antenna using RF-MEMS operating frequency range 5.15 to 5.825 GHz range. The measured results are satisfactory. However E plane pattern attenuates from 130 to 180 degree because of reflection.
3	[46]	[2017]	A simple optically controlled reconfigurable antenna based on slotted-waveguide antenna array and two photoconductive switches operated at 28 GHz and 38 GHZ frequency band for mmwave frequencies. How ever, here the reconfiguration is limited to only two bands and at the same time, the problem of mutual coupling would become increasingly serious when the distance among antennas dramatically reduces.
4	[15]	[2013]	A smart reconfigurable antenna using PZT material to reconfigure the PIFA structure has been investigated. However, it is resonating at very low frequencies and not suitable for next generation wireless communication.
5	[12]	[2016]	The reconfigurable antenna designed here, suggests a faster and low-cost inkjet printing for fabrication on a cost-effective material at high frequency. However, the radiation characteristics, gain and efficiency is not calculated for other modes. The research on the design of multi-antennas in mobile terminals for mmwave systems is not deep enough.
(	Critical	Review	of Defected Ground Structure (DGS
			A multilayered circular polarized DGS antenna with a size of 346

			3.60 to 2.80 dB at 5.6 GHz.
2	[16]	[2016]	The proposed multiband antenna is circularly polarized using DGS and radiation pattern shown good characteristics. The maximum bandwidth of 44.89% is achieved. However, the efficiency and gain of the antenna is not obtained.
З	[37]	[2013]	In this paper six pairs of slits etched in the middle of ground plane. However, optimized length has to be chosen as increase in slit length changes the upper and lower band. Space between the slits affects the performance of antenna in lower band (2.70 GHz) than in the upper band (3.95 GHz).
4	[17]	[2015]	The antenna is designed using CPW fed dodecagram fractal using DGS. The antenna shows omni-directional radiation pattern, a good gain and high efficiency. However, after third iteration there was not much improvement observed in the antenna characteristics. The third iteration increased the design complexity, as well as the fabrication limitations restricted to third iteration.
5	[40]	[2014]	A compact circularly polarized antenna with Koch Curve Fractal Defected Ground Structure presented for frequency range 1.492GHz and 1.518GHz .Good reduction in the size of patch 44.74% .However, here the antenna is limited to only two operating band and reduction in gain 14.66%.
6	[35]	[2017]	The X-shaped fractal antenna is designed using defected ground structure operating for multiband operation with frequencies 1 GHz to 7 GHz. However, Poor radiation efficiencies obtained for higher band and little difference observed in simulated and measured results.

[47] [2016]

1

mm<sup>2</sup>

patch

is

using

bandwidth

proposed

asymmetrical slots and circular

enhancement. However with the inclusion of DGS structure the gain of antenna reduces from

for

### IV. Conclusion

In this paper the three important tequniques to design the antenna in various applications are discussed. Also highlights unique design issues to help the researcher to be able to understand more advance research. The following points conclude from literature.

There is a need to improve the performance of multiband MIMO system by reducing mutual coupling between closely spaces antenna elements. It is difficult to compare the isolation techniques in MIMO due to individual characteristics like operating frequency, area covered etc. Some limitation found in present research given below:

- Strong radiation pattern distortion
- Shift in resonant frequency
- Changes in the input impedance

There is need to optimize the antenna parameters and design procedure using some techniques such as graph model, neural network to achieve the smart reconfigurability. By using smart material the size of the antenna can be miniaturized to achieve reconfigurability.

The Bandwidth of antenna can be enhanced by using various bandwidth enhancement techniques, like employing DGS and slot in patch. The designs can further be improved with various DGS in order to achieve good gain, efficiency, radiation pattern, current distribution and |S11| according to the application.

The drawbacks reported in the literature many of the antennas are designed for single band or dual for next generation wireless communication for 5G network. The design challenge is severe especially to covers all the things on a single platform like multiband operation, higher frequency range, less losses, less complexity, good gain, good efficiency, miniaturized size, circular polarized, but still the work is going on to improve the past and present research. However, in comparison to the all antennas with structural integrity motivates the researcher to improve the current research.

### **References** Références Referencias

- 1. Cheribi, H, Ghanem, F, Kimouche, H. Metamaterial based frequency reconfigurable antenna. Electronics Letters. 2013, 49(5), 315-316.
- Byeonggwi Mun, Changwon Jung, Myun-Joo Park, and Byungje Lee. A Compact Frequency-Reconfigurable Multiband LTE MIMO Antenna for Laptop Applications. IEEE antennas and wireless propagation letters 2014, Vol. 13, pp. 1389 – 1392.
- T. Rappaport, S. Sun, R. Mayzus, H. Zhao, Y. Azar, K. Wang, G. Wong, J. Schulz, M. Samimi, and F. Gutierrez. Millimeter wave mobile communications for 5G cellular: it will work! IEEE Access. 2013, Vol. 1, pp. 335–349.

- 4. S. Rangan, T. Rappaport, and E. Erkip. Millimeterwave cellular wireless networks: potentials and challenges proceeding. IEEE. March 2014, Vol. 102, no. 3, pp. 366–385.
- 5. Matin, M. A. (Ed.). Wideband, multiband, and smart reconfigurable antennas for modern wireless communications.IGI Global (2015).
- P. Hall and S. Vetterlein. Review of radio frequency beam forming techniques for scanner and multiple beam antennas," IEEE Proceedings. Oct. 1990, Vol. 137, no. 5, pp. 293–303.
- D. Parker and D. Zimmermann, "Phased arrays part I: Theory and architectures," IEEE Trans. Microw. Theory Techn. Mar. 2002, vol. 50, no. 3, pp. 678–687.
- 8. D. Parker and D. Zimmermann, "Phased arrays part II: Implementations, applications, and future trends. IEEE Trans. Microw. Theory Techn. March 2002, Vol. 50, no. 3, pp. 688–698.
- Yu Fu and Guo-Min Yang, "Design of Compact Multiband MIMO Antenna for the Mobile Handsets", Microwave and Optical Technology Letters October 2016, Vol. 58, No. 10.
- Mohammad S. Sharawi, Muhammad Ikram and Atif Shamim, "A Two Concentric Slot Loop Based Connected Array MIMO Antenna System for 4G/5G Terminals", IEEE Transactions on Antennas and Propagation. Feb 2017, Vol. 65, Issue: 12, Dec. 2017 Page(s): 6679 – 6686
- J. Chandrasekhar Rao et al. Compact UWB MIMO Slot Antenna with Defected Ground Structure. ARPN Journal of Engineering and Applied Sciences. Sep 2016, Vol. 11, NO. 17, ISSN 1819-6608.
- Syeda Fizzah Jilani, Berit Greinke, Yang Hao, Akram Alomainy. Flexible Millimeter-Wave Frequency Reconfigurable Antenna for Wearable Applications in 5G Networks. IEEE URSI International Symposium on Electromagnetic Theory, 2016, pp. 846 – 848.
- Di wu, S.W. Cheung, T.I. Yuk, L. Liu. Design of A Printed Multiband MIMO antenna. IEEE 7th European Conference on Antennas and Propagation (EuCAP). 2013, pp. 2020-2023,
- Dimitris E. Anagnostou, Michael T. Chryssomallis, Benjamin D. Braaten, JohnL. Ebel, Nelson Sepulveda. Reconfigurable UWB Antenna with RF-MEMS for On-Demand WLAN Rejection. IEEE Transactions on Antennas and Propagation. Feb 2014, Vol. 62, No. 2.
- Khalid Aljonubi, Ahmed O. AlAmoudj, Richard J Langle, Ian Reane, "IEEE Antennas and Propagation (EuCAP), 7th European Conference on June 2013, pp. 917-918.
- 16. Nand Kishore, Arun Prakash, and V. S. Tripathi A. A Multiband Microstrip Patch Antenna with Defected Ground Structure for Its Applications. Microwave

and Optical Technology Letters. Dec 2016, Vol. 58, No. 12.

- Rajan Teotia, T. Shanmuganantham. CPW-Fed Dodecagram Fractal Antenna with DGS for Multiband Applications. IEEE International Conference on Signal Processing, Informatics, Communication and Energy Systems, April 2015.
- Chatchai Chokchai, Nattapong Duangrit, Prayoot Akkaraekthalin, "Monopole Decagon Fractal Patch Resonator with Defected Ground Plane for WLAN MIMO Antenna. IEEE International Electrical Engineering Congress, October 2017.
- 19. Rupleen Kaur et al. A multiband fractal square patch antenna for aerospace navigation. India Conference (INDICON), 2015 Annual IEEE, March 2016, pp No 2325-9418
- Aditi Mandal, Antara Ghosal, Anurima Majumdar, Avali Ghosh, Annapurna Das, Sisir K. Das. Analysis of Feeding Techniques of Rectangular Microstrip Antenna. IEEE International Conference on Signal Processing, Communication and Computing. Aug 2012, pp. 26 – 31.
- Tanveer Kour Raina, Mrs. Amanpreet Kaur, Mr. Rajesh Khanna. Design of Aperture Coupled Micro-Strip patch Antenna for Wireless Communication applications at 5.8 GHz. IOSR Journal of Engineering (IOSRJEN) ISSN: 2250-3021, July 2012, Vol. 2, Issue 7, PP 96-99.
- 22. Deepti, Amanpreet Kaur, Rajesh Khanna. Multiband Proximity Coupled Microstrip Patch Antenna with EBG and DGS Leading to Reduced Harmonic Radiation. International Journal of Advanced Research in Computer and Communication Engineering, ISSN (Print): 2319-5940,June 2013 Vol. 2, Issue 6.
- 23. Brown, E.R., "RF-MEMS switches for reconfigurable integrated circuits," Microwave Theory and Techniques, IEEE Transactions on. Nov 1998, vol.46, no.11, pp.1868-1880.
- Hall, P.S, Gardner, P, Kelly, J, Ebrahimi, E, Hamid, M.R., Ghanem, F, Herraiz-Martínez, F.J, Segovia-Vargas, D, Reconfigurable antenna challenges for future radio systems. Antennas and Propagation, 2009. EuCAP 2009. 3rd European Conference on March 2009, pp.949-955.
- 25. Hamid, M.R.; Gardner, P.; Hall, P.S.; Ghanem, F. Vivaldi Antenna with Integrated Switchable Band Pass Resonator. Antennas and Propagation. IEEE Transactions on. Nov 2011, Vol.59, no.11, pp. 4008-4015.
- Saber Soltani, Parisa Lotfi, and Ross D. Murch, "A Port and Frequency Reconfigurable MIMO Slot Antenna for WLAN Applications" IEEE Transactions on Antennas and Propagation. April 2016, Vol. 64, Issue: 4, PP. 1209 – 1217.
- 27. F. A. Tahir and A. Javed. A compact dual-band frequency-reconfigurable textile antenna for

wearable applications. Microwave. Optical. Technology. Letter, 2015, 57: 2251–2257.

- S. V. Shynu, G. Augustin, C. K. Aanandan, P. Mohanan, and K. Vasudevan. Design of Compact Reconfigurable Dual Frequency Microstrip Antennas Using Varactor Diodes. Progress in Electromagnetics Research, PIER 60, 2006, pp 197–205.
- Sarang Pendharker, R. K. Shevgaonkar, A. N. Chandorkar. Optically Controlled Frequency-Reconfigurable Microstrip Antenna With Low Photoconductivity. IEEE Antennas and Wireless Propagation Letters, Jan 2014, Vol. 13, pp 99 – 102.
- Y. Tawk, J. Costantine, F. Ayoub, C. Christodoulou, D. Doyle, S. A. Lane. Physically reconfigurable antennas: Concepts and automation", Antennas and Propagation & USNC/URSI National Radio Science Meeting, IEEE International Symposium. Oct 2017, pp. 1947-1491.
- 31. Metra Nageswara Pavan, Neela Chattoraj. Design and Analysis of a Frequency Reconfigurable Antenna using Metasurface for Wireless Applications", Innovations in Information, Embedded and Communication Systems (ICIIECS) 2015 International Conference on. August 2015.
- 32. F. Yang and Y. R. Samii. Electromagnetic Band Gap Structures in Antenna Engineering, Cambridge University Press, Cambridge. UK, 2008.
- 33. Jay Prakash Thakur and Jun-Seok Park. An Advance Design Approach for Circular Polarization of the Microstrip Antenna with Unbalance DGS Feed lines. IEEE Antennas and Wireless Propagation Letters. 2006 Vol. 5, pp 101 – 103.
- J.-S. Kuo and G.-B. Hsieh. Gain enhancement of a circularly polarized equilateral-triangular microstrip antenna with a slotted ground plane. IEEE Transactions on Antennas and Propagation. 2003, Vol. 51, no. 7, pp. 1652–1656.
- 35. Ankush Gupta, Hem Dutt Joshi and Rajesh khanna. An X-shaped Fractal Antenna with DGS for Multiband Applications. International Journal of Microwave and Wireless Technologies, Cambridge University Press and the European Microwave Association. June 2017, Vol. 9, Issue 5, pp. 1075-1083.
- 36. Pravin R. Prajapati. Multilayered Circularly Polarized Microstrip Antenna Integrated with Defected Ground Structure for wide impedance and axial ratio bandwidth. Journal of Electromagnetic Waves and Applications. 2016, Vol. 30, No. 17, pp. 2256–2267.
- Wu Y-T, Chu Q-X. Dual-band multiple input multiple output antenna with slitted ground. IET Microwaves, Antennas & Propagation. 2014, Vol. 8, Issue. 13, pp. 1007–1013
- 38. Hai W. Liu, Zheng F. Li, Xiao W. Sun. A Novel Fractal Defected Ground Structure and Its

Year 2018

Application to the Low-Pass Filter. Microwave and Optical Technology Letters. Dec 2003 Vol. 39, No. 6.

- Kun Wei, Jian-ying. Li, Ling Wang, Zi-jian. Xing, Rui Xu. Mutual Coupling Reduction by Novel Fractal Defected Ground Structure Band-gap Filter .IEEE Transactions on Antennas and Propagation. Oct 2016, Vol. 64, pp. 4328 – 4335.
- 40. P. R. Prajapati, G. G. K. Murthy, A. Patnaik, M. V. Kartikeyan. Design of Compact Circular Disc Circularly Polarized Antenna with Koch Curve Fractal Defected Ground Structure. General Assembly and Scientific Symposium (URSI GASS). Oct 2014 XXXIth URSI.
- 41. Zheng-Lin Wen, Yu-Nan Han, Xiao-Yu Sun, Ran Tao, Jia-Ning Xia, Xiu-Ming Chen, Yong-Jiang Chen, Zhong-Dao Chen. Design of Miniaturized Low-Pass Filter with Improved Koch Fractal DGS. Electromagnetic Compatibility (EMC-Beijing), 2017 IEEE 5th International Symposium on January 2018.
- Bazilah Baharom, Mohd Tarmizi Ali. Multipleelement PIFA MIMO antenna system design for future 5G wireless communication applications. IEEE Asia Pacific Microwave Conference (APMC). 2017, pp. 743 – 746.
- 43. Adhie Surya Ruswanditya, Heroe Wijanto, Yuyu Wahyu. MIMO 8×8 Antenna with Two H-Slotted Rectangular Patch Array for 5G Access Radio at 15 GHz. The IEEE 2017 International Conference on Control, Electronics, Renewable Energy and Communications (ICCEREC), December 2017.
- 44. Yogesh Kumar Choukiker, Satish K. Sharma, Santanu K. Behera. Hybrid Fractal Shape Planar Monopole Antenna Covering Multiband Wireless Communications With MIMO Implementation for Handheld Mobile Devices. Antennas and Propagation IEEE Transactions on, March 2014, Vol. 62, pp. 1483-1488.
- 45. I. H. Idris, M. R. Hamid, K. Kamardin, M. K. A. Rahim. Wide to Multiband Reconfigurable Antenna. Microwave and Optical Technology Letters, Sep 2016, Vol. 58, No. 9, pp. 2079-2082.
- 46. I. F. da Costa, Arismar Cerqueira S. Jr., D. H. Spadoti, L. G. da Silva, J. A. J. Ribeiro and S. E. Barbin. Optically Controlled Reconfigurable Antenna Array for mm-wave Applications. IEEE Antennas and Wireless Propagation Letters. May 2017, Vol. 16 pp. 2142 – 2145.
- 47. Pravin R. Prajapati. Multilayered circularly polarized microstrip antenna integrated with defected ground structure for wide impedance and axial ratio bandwidth. Journal of Electromagnetic Waves and Applications. Nov 2016, Vol. 30, No. 17, pp. 2256–2267.

# This page is intentionally left blank



GLOBAL JOURNAL OF COMPUTER SCIENCE AND TECHNOLOGY: E NETWORK, WEB & SECURITY Volume 18 Issue 2 Version 1.0 Year 2018 Type: Double Blind Peer Reviewed International Research Journal Publisher: Global Journals Online ISSN: 0975-4172 & Print ISSN: 0975-4350

## Performance Analysis of Adhoc on Demand Distance Vector (AODV) and Destination Sequence Routing (DSR) Protocols in Mobile Adhoc Networks (MANET)

By Gurjeet Singh & Dr. Vijay Dhir

Sant Baba Bhag Singh University

*Abstract-* This research paper compares the performance of MANET routing protocol such as Ad-hoc On Demand Distance Vector (AODV) and Destination Sequence Routing (DSR) protocol at different Node mobility and node density under different Traffic loads.

The experimental data that i got are different from the original data because of several factors like random seed value, number of packets to be sent, packet size, start and end time during simulation and interdeparture time of the Constant Bit Rate generator etc. AODV produced control packets with more than 34 times and DSR more than 4 times when the traffic load was increased. However, DSR is less vulnerable to node mobility and node density in terms routing overhead and is also best suited for scalability compared to AODV.

Keywords: MANET, routing protocols, AODV, DSR.

GJCST-E Classification: C.2.2



Strictly as per the compliance and regulations of:



© 2018. Gurjeet Singh & Dr. Vijay Dhir. This is a research/review paper, distributed under the terms of the Creative Commons Attribution-Noncommercial 3.0 Unported License http://creativecommons.org/licenses/by-nc/3.0/), permitting all non-commercial use, distribution, and reproduction inany medium, provided the original work is properly cited.

## Performance Analysis of Adhoc on Demand Distance Vector (AODV) and Destination Sequence Routing (DSR) Protocols in Mobile Adhoc Networks (MANET)

Gurjeet Singh <sup>a</sup> & Dr. Vijay Dhir <sup>o</sup>

Abstract-This research paper compares the performance of MANET routing protocol such as Ad-hoc On Demand Distance Vector (AODV) and Destination Sequence Routing (DSR) protocol at different Node mobility and node density under different Traffic loads.

The experimental data that i got are different from the original data because of several factors like random seed value, number of packets to be sent, packet size, start and end time during simulation and interdeparture time of the Constant Bit Rate generator etc. AODV produced control packets with more than 34 times and DSR more than 4 times when the traffic load was increased. However, DSR is less vulnerable to node mobility and node density in terms routing overhead and is also best suited for scalability compared to AODV.

Keywords: MANET, routing protocols, AODV, DSR.

#### I. INTRODUCTION

mobile ad hoc network (MANET), also known as wireless ad hoc network or ad hoc wireless network is a continuously self-configuring. infrastructure-less network of mobile devices connected wirelessly. Each device in a MANET is free to move independently in any direction, and will therefore change its links to other devices frequently. Each must forward traffic unrelated to its own use, and therefore be a router. The primary challenge in building a MANET is equipping each device to continuously maintain the information required to properly route traffic. Such networks may operate by themselves or may be connected to the larger Internet. They may contain one or multiple and different transceivers between nodes. This results in a highly dynamic, autonomous topology.

The term ad hoc tends to "different forms" and can be "mobile, stand alone, or networked". A Mobile Ad hoc Network (MANET) is a self-organized wireless communication short lived network that contains collection of mobile nodes. The mobile nodes communicate with one another by wireless radio links without the use of any pre-established fixed communication network infrastructure or centralized

Author α: Ph. D Research Scholar, Sant Baba Bhag Singh University, Khiala(Jalandhar). e-mail: hi\_gtech@rediffmail.com administration, such as base stations or access points, and with no human intervention.

Self-organizing means that MANETs have the ability to spontaneously form a network of mobile nodes or hosts, merged together or partitioned into separate networks on-the-fly depending on the networking needs and dynamically handle the joining or leaving of nodes in the network. The major objectives of self organized MANET are: scalability, reliability, and availability. Mobile nodes are low capacity autonomous computing devices that are capable of roaming independently. Because of the fact that nodes are mobile, the network topology changes rapidly and unpredictably over time. Each mobile node acts as both a host and a specialized router to relay information (forward packets) to other mobile nodes. The success of the communication highly depends on the other nodes' cooperation. The nodes themselves are responsible for dynamically discovering other nodes to communicate in radio range.

Author σ: Dean Research, Sant Baba Bhag Singh University, Khiala(Jalandhar).

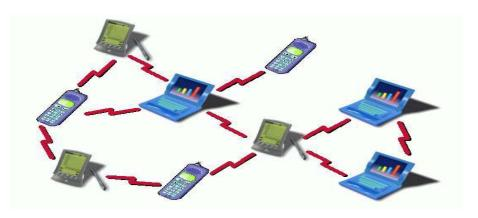


Figure 1.1: Mobile Ad hoc Network (MANET)

Typical MANET nodes are Laptops, PDAs, Pocket PCs, Cellular Phones, Internet Mobil Phones, Palmtops or any other mobile wireless devices. These devices are typically lightweight and battery operated. Figure 1.1 illustrates an example of a MANET and its communication technology which contains one PDA, one pocket PC, one laptop, one mobile phone and one mobile device. Since mobile phone is outside pocket PC's transmission range, the data from pocket PC to mobile phone must be retransmitted by laptop.

### II. CHARACTERISTICS OF MANET

The main characteristics of MANETs are: the complete lack of centralized control, lack of association among nodes, rapid mobility of hosts, frequent dynamically varying network topology, shared broadcast radio channel, insecure operating environment, physical vulnerability and limited availability of resources, such as CPU processing capacity, memory power, battery power, and bandwidth.

- Dynamic Network Topologies: The nodes in MANETs are free to move independently in any direction. The network's wireless topology may change frequently and randomly at unpredictable times and primarily consists of bidirectional links.
- Low Bandwidth: These networks have lower capacity and shorter transmission range than fixed infrastructure networks. The throughput of wireless communication is lesser than wired communication because of the effect of the multiple access, fading, noise, and interference conditions.
- *Limited Battery Power:* The nodes or hosts operate on small batteries and other exhaustible means of energy. So, energy conservation is the most important design optimization criteria.
- Decentralized Control: Due to unreliable links, the working of MANET depends upon cooperation of participating nodes. Thus, implementation of any

protocol that involves a centralized authority or administrator becomes difficult.

- Unreliable Communications: The shared-medium nature and unstable channel quality of wireless links may result in high packet-loss rate and re-routing instability, which is a common phenomenon that leads to throughput drops in multi-hop networks. This implies that the security solution in wireless ad hoc networks cannot rely on reliable communication.
- Weak Physical Protection: MANETs are more prone to physical security threats than fixed-cable nets. Mobile nodes are usually compact, soft and handheld in nature. Today, portable devices are getting smaller and smaller. They could get damaged or lost or stolen easily and misused by an adversary. The increased possibility of different types of attacks should be carefully considered.
- Scalability: Due to the limited memory and processing power on mobile devices, the scalability is a key problem when we consider a large network size. Networks of 10,000 or even 100,000 nodes are envisioned, and scalability is one of the major design concerns.

### III. Applications of Manets

There are many applications of MANETs. The domain of applications for MANETs is diverse, ranging from small, static networks that are constrained by power sources to large-scale, mobile, highly dynamic networks. Significant examples include establishing survivable, efficient, dynamic communication for: network-centric military/battlefield environments, emergency/rescue operations, disaster relief operations, intelligent transportation systems, conferences, faulttolerant mobile sensor grids, smart homes, patient monitoring, environment control, and other security sensitive applications. Most of these applications demand a specific security guarantees and reliable communication. Some well known applications are:

- *Military Tactical Operations:* For fast and possibly short term establishment of military communications and troop deployments in hostile and/or unknown environments.
- Search and Rescue Operations: For communication in areas with little or no wireless infrastructure support.
- *Disaster Relief Operations:* For communication in environments where the existing infrastructure is destroyed or left inoperable.
- Law Enforcement: For secure and fast communication during law enforcement operations.
- Commercial Use: For enabling communications in exhibitions, conferences and large gatherings. For some business scenarios, the need for collaborative computing might be more important outside office environments than inside a building. After all, it is often the case where people do need to have outside meetings to cooperate and exchange information on a given project.

### IV. Dynamic Source Routing (DSR) Protocol

It is a reactive protocol that creates a route on demand using source routing protocol i.e. it requires a full series of paths to be established between source and destination nodes to transmit packets and each packet follows the same path. The major motivations of this protocol are to limit the bandwidth by avoiding the periodic table updates and long convergence time. The underline fact to this protocol is that it floods a route request message in the network to establish a route and it consists of two procedures: Route Discovery and Route Maintenance.

a) Route Discovery

As it is an on-demand routing protocol, so it looks up the routing during transmission of a packet. At the first phase, the transmitting node search its route cache to see whether there is a valid destination exists and if so, then the node starts transmitting to the destination node and the route discovery process end here. If there is no destination address then the node broadcasts the route request packet to reach the destination. When the destination node gets this packet, it returns the learned path to the source node.

### b) Route Maintenance

It is a process of broadcasting a message by a node to all other nodes informing the network or node failure in a network. It provides an early detection of node or link failure since wireless networks utilize hopto-hop acknowledge. The advantage of this protocol is:

- 1. Aware of existence of alternative paths that helps to find another path in case of node or link failure.
- 2. It avoids routing loops.
- 3. Less maintenance overhead cost as it an ondemand routing protocol.

The disadvantage of this protocol is:

- 1. Long route acquisition delay for the route discovery which may not be acceptable in situations like the battle field.
- 2. It is not suitable for large number of nodes where speed may suffer.
- 3. It produced huge messaging overhead during busy times.

### V. AD-HOC ON-DEMAND DISTANCE VECTOR (AODV) PROTOCOL

It is a classical routing protocol for MANETs that compromise the trade-off problems like large packet header in reactive source protocol and large messaging overhead due to periodic updates in proactive protocols. It uses a distributed approach i.e. it keeps track of the neighbor nodes only and it does not establish a series of paths to reach the destination. It also uses route discovery and route maintenance mechanism like DSR.

### a) Route Discovery

A source node send a broadcast message to its neighboring nodes if no route is available for the desired destination containing source address, source sequence number, destination address, destination sequence number, broadcast ID and hop count. Two pointers such as forward pointer and backward pointer are used during route discovery. Forward pointers keep track of the intermediate nodes while message being forwarded to destination node. Eventually, when route request message reached the destination node, it then unicast the reply message to the source via the intermediate nodes and the backward pointer keeps track of the nodes. The major feature of AODV that distinguish it from DSR is the destination sequence number which is used to verify the up-to-date path to the destination.

### b) Route Maintenance

Three types of messages exchanged between source and destination such as route error message, hello message and time out message. Route error message ensures that this message will be broadcasted to all nodes because when a node observes a failed link, it will propagate this message to its upstream nodes towards source node only. Hello message ensures the forward and backward pointers from expiration. Time out message guarantees the deletion of link when there is no activity for a certain amount of time between source and the destination node.

The advantage of this protocol is:

- 1. It is an efficient algorithm for mobile ad-hoc networks and it is scalable.
- 2. It takes short time for convergence and is a loop free protocol.
- 3. Messaging overhead to announce the link failure is less compared DSR.

The disadvantage of this protocol is:

1. It needs huge bandwidth to keep maintain periodic hello message.

### VI. SIMULATION EXPERIMENTS

Experimental modeling, design, results and analysis are described below to compare the performance of two routing protocols such as DSR and AODV.

### a) Experimental Design

Simulation experiments were run on two desktop PCs with different speed and memory capacity though there were no effects of speed and memory capacity on the experimental results.

Mean end-to-end delay, packet delivery rate and routing overhead as measured by the number of control packets generated for routing are the performance matrices that were used to compare the two routing protocols.

- i. *Mean end-to-end delay:* Average time taken for a packet to travel from source to destination including route acquision delay.
- ii. *Packet delivery rate:* Ratio of packets successfully delivered to the destination to the total number of packets transmitted by the source node.
- iii. *Messaging overhead:* Total number of control packets generated for routing.

Node density, node mobility and traffic are the three control parameters used for this simulation. Mean end-to-end delay, packet delivery rate and routing overhead were measured for node mobility in experiment 1 and node density were for three different levels of traffic load in experiment 2. Constant bit rate generator was used for generating packets of fixed size. Three different types of traffic load were used for simulation such as.

- 1. Low traffic load: One packet transmitted every 10 seconds
- 2. Medium traffic load: One packet every second.
- 3. *High traffic load:* One packet every 0.1 second.

The following are the parameters that were used for configuring input file in the simulation:

- 1) Terrain size: 200 m X 200 m
- 2) Radio signal transmission range: 175 m
- 3) Link bandwidth: 2 Mbps
- 4) Simulation time: 500 s
- 5) Packet size: 1460 bytes
- 6) Node placement: Random Way Point
- 7) Propagation model: Free space
- 8) Transport layer protocol: UDP
- 9) MAC layer protocol: IEEE 802.11
- 10) Routing protocol: AODV and DSR
- 11) Number of nodes: 50, 75 and 100 respectively
- 12) Number of packet sender nodes: 25 (randomly selected)
- 13) Number of packet receiver nodes:25 (randomly selected)
- 14) Node speed: 45 km/h
- 15) Pause time: 0s, 120s, 300s, 400s and 500s respectively.
- 16) Seed value: Randomly selected between 1 and 10

### VII. EXPERIMENTAL RESULTS AND ANALYSIS

Table 1 represents the number of control packets observed for the five different levels of node mobility and three different levels of node density at different traffic loads. The left half of Table 1 under column heading 'Node Mobility' shows that DSR produced highest number of packets such as 220 in node mobility under low traffic load. It also shows that AODV produced highest number of packets such as 1521 and 5952 under medium and high traffic loads respectively due to high messaging overhead. The ratio of control packets generated at perpetual node mobility under low, medium and high traffic loads in AODV was calculated as 111.54%, 395.04% and 468.29% respectively. It was 110%, 220.58% and 161.95% at perpetual node mobility under low, medium and high traffic loads respectively. It shows that DSR is less vulnerable to node mobility in terms routing overhead.

Table 1: Number of control packets observed for the five different levels of node mobility and three different levels of
node density.

			Node	Mobility	Node Density				
Load	Protocol	Perpetu	al High	Medium	Low	Zero	High	Medium	Low
Low	AODV	174	171	162	156	156	399	307	192
	DSR	220	220	215	200	200	249	210	200
Medium	AODV	1521	857	652	522	385	1159	993	853
	DSR	986	808	510	498	447	885	679	338
High	AODV	5952	4759	4747	2963	1271	5139	3473	1318
	DSR	1009	885	679	638	623	1109	988	468

Figure 1 represents the number of control packets generated at different node mobility under high traffic load. The rate of increasing control packets from traffic load low to high under perpetual node mobility

was 34.20 times (174 in Low and 5952 in High) but it was 4.59 times (220 in Low and 1009 in High) in DSR. These results show that is not suitable for network scalability in terms of messaging overhead.

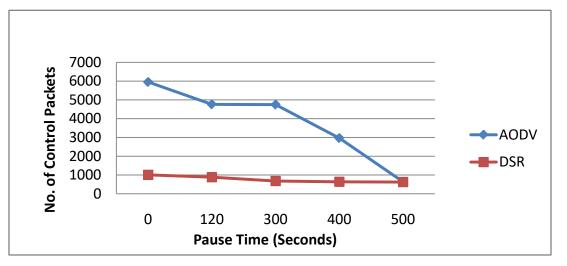


Figure 1: Control overhead for various node mobility levels at high traffic load.

Table 2 shows the percentage rate of packet delivery at node mobility and node density under low, medium and high traffic loads. From left half of Table 2, it was observed that the lowest and highest rate of packet delivery for DSR was 1.96% and 10.34% and for

AODV was 3.51% and 9.13% as AODV does not maintain complete sequence of paths between intermediate nodes, so there may have possibilities to lost packets.

Table 2: Packet delivery rate (%) for the five different levels of node mobility and three levels of node density.

			Node	Mobility	Node Density				
Load	Protocol	Perpetu	ual High	Medium	Low	Zero	High	Medium	Low
Low	AODV	5.18	3.51	4.12	4.49	4.32	4.63	6.88	3.87
	DSR	2.59	2.59	2.09	1.96	1.96	6.1	1.38	1.96
Medium	AODV	4.48	5.10	10.23	7.47	4.73	5.65	5.45	5.18
	DSR	6.71	5.89	5.84	5.86	5.95	5.46	7.03	7.96
High	AODV	7.42	7.62	8.83	8.88	9.13	8.30	8.33	8.14
-	DSR	8.84	9.09	9.23	9.92	10.34	6.91	6.70	6.23

Figure 2 shows the packet delivery rate for five different levels of node mobility at high traffic load. Packet delivery rate depends on several factors such as 1) number of packets to be sent, packet size, start and end time during simulation and interdeparture time of the Constant Bit Rate generator and these are determined by the experimenter. If the experimenter chooses small number of packets to be sent of smaller size with larger difference between start and end time during simulation and a big interdeparture time, the source delivers all or most of the packets to the destination irrespective of the routing protocols. These factors also greatly affect the number of control packets to be generated.

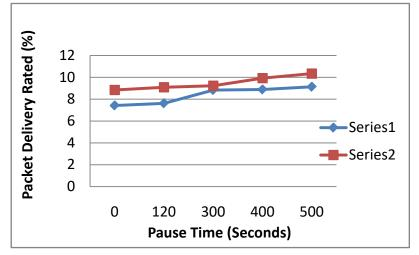


Figure 2: Packet delivery rate for five different levels of node mobility at high traffic load.

Figure 3 shows the percent ratio of packet delivery rate at perpetual mobility to zero mobility. It showed that the packet delevery rate was least

affecteed in AODV compared to DSR to increase traffic load.

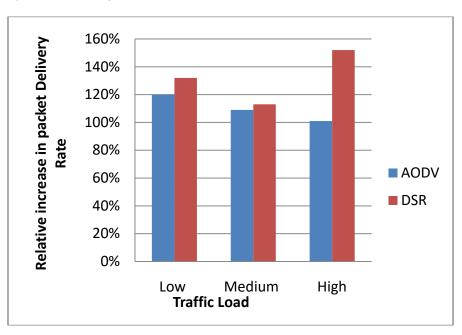
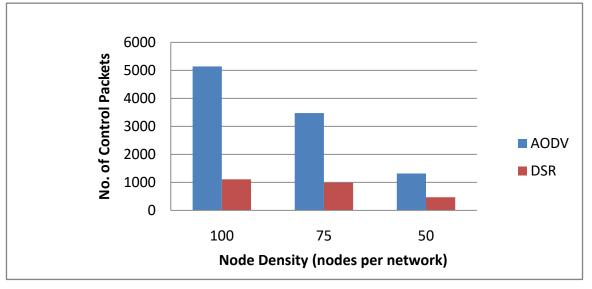


Figure 3: The relative decrease in packet delivery rate when mobility was decreased to zero mobility.

The left half of the Table 3 shows mean end-toend delay in seconds for five levels of node mobility for AODV and DSR. DSR resulted longest end-to-end delay except for high node mobility. AODV took more than 5 times end-to-end delay compared to DSR at Perpetual in high level of node mobility. Table 3: Mean end-to-end delay (in seconds) for the five different levels of node mobility and the three different levels of node density.

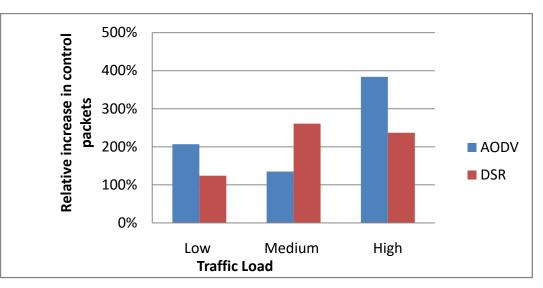
		Node Mobility			Node Density				
Load	Protocol	Perpetu	al High	Mediur	n Low	Zero	High	Medium	Low
Low	AODV	0.39	0.21	0.33	0.18	0.11	0.44	0.24	0.12
	DSR	0.57	0.51	0.32	0. 29	0.28	0.62	0.48	0.39
Medium	AODV	0.18	0.06	0.08	0.04	0.03	0.10	0.70	0.60
	DSR	0.73	0.35	0.37	0.33	0.41	0.45	0.42	0.40
High	AODV	3.67	4.07	4.58	3.98	2.87	3.97	2.28	1.74
	DSR	0.68	0.79	0.33	0.30	0.07	0.75	0.49	0.21

Figure 4 represents the number of messaging overhead observed at three different levels of node density at high traffic load. The right half of Table 1 under column heading 'Node density' shows that AODV produced highest number of packets such as 399, 1159 and 5139 under low, medium and high traffic loads respectively due to high messaging overhead. It was 249, 855 and 1109 for DSR. There was a rapid increase in control packets in AODV from 399 at low traffic load to 5139 at high traffic load which and the increasing rate was 12.88. From Figure 4, it can bee seen that the number of control packets for AODV sharply increased from 1318 at low density to 5139 at high density under high traffic load and increasing rate is 389.90%. There is a little variation of control packets generated for DSR which is 641(1109 – 468).



*Figure 4:* Messaging overhead for three different levels of node density at high traffic load.

Figure 5 shows the ratio of the number of control packets observed at high node density to low node density. The ratio of control packets generated at high node density to low node density under low, medium and high traffic loads in AODV was calculated as 207.81%, 135.83% and 389.90% respectively. It was 124.50%, 261.83% and 236.96% for DSR. It shows that DSR is less vulnerable to node density in terms routing overhead.



*Figure 5:* The ratio of the number of control packets observed at high node density to that observed at low node density.

## VIII. Conclusions

A comparison between AODV and DSR routing protocol MANETs has been made in this report based on number of control packets, mean end-to-end delay and messaging overhead. AODV produced higher control packets compared to DSR. The rate of increasing control packets from traffic load low to high under perpetual node mobility was 34.20 times (174 in Low and 5952 in High) but it was 4.59 times (220 in Low and 1009 in High traffic load) in DSR. The rate of increasing control packets from traffic load low to high under high node density was 12.88 times (399 in Low and 5139 in High traffic load) but it was 4.45 times (249 in Low and 1109 in High) in DSR. It shows that DSR is less vulnerable to node mobility and node density in terms routing overhead. DSR produced least messaging overhead compared to AODV in both the experiments because DSR does not send periodic hello messages during simulation. This means that DSR is best suited for scalability.

## **References** Références Referencias

- 1. J. Clapper, J. Young, J. Cartwright, and J. Grimes, "Unmanned systems roadmap," Tech. rep., Dept. of Defense, pp. 2007–2032.
- Z. Han, A. Swindlehurst, and K. Liu, "Optimization of MANET connectivity via smart deployment/ movement of unmanned air vehicle," IEEE Transactions on Vehicular Technology, vol. 58, pp. 3533–3546, 2009.
- E. Yanmaz, R. Kuschnig, and C. Bettstetter, "Channel measurements over 802.11a-based UAVto-ground links," GLOBECOM Wi-UAV Workshop, pp. 1280–1284, 2011.

- 4. I. Bekmezci, O. K. Sahingoz, and S. Temel, "Flying ad-hoc networks (FANETs): A survey," Elsevier, Ad Hoc Networks 11, pp. 1254–1270, 2013.
- W. A. Mobaideen, H. M. Mimi, F. A. Masoud, and E. Qaddoura, "Performance evaluation of multicast ad hoc on-demand distance vector protocol," Computer Communications, vol. 30, no. 9, pp. 1931–1941, 2007.
- D. Dharmaraju, M. Karir, J. S. Baras, andS.Bas, "An Implementation Study of Multicast Extensions of AODV," in Proc. of International Symposium on Performance Evaluation of Computer and Telecommunication Systems, Montreal, Canada, July 20-24, 2003, pp. 122-130.
- M. Mohammadizadeh, A. Moyaghar, and M. Safi, "SEAODV: Secure Efficient AODV Routing Protocol for MANETs Networks," in Proc. of 2nd International Conference on Interaction Sciences: Information Technology, Culture and Human, Seoul, Korea, November 24-26, 2009, pp. 940-944.
- M. A. Jaafar and Z. A. Zukarnain, "Performance Comparisons of AODV, Secure AODV and Adaptive Secure AODV Routing Protocols in Free Attack Simulation Environment," European Journal of Scientific Research, ISSN 1450-216X, vol. 32, no. 3, pp. 430-443, 2009.
- 9. Jiwa Abdukkah, "Performance of QOSRGA Routing Protocol for MANET with Random Waypoint Model" International Journal of Advanced Science and Technology Vol.40 March 2012.
- Ting Wang et al., "Evaluating inter-arrival time in general random waypoint mobility mode," Ad Hoc Networks 11(2013) 124-137.



GLOBAL JOURNAL OF COMPUTER SCIENCE AND TECHNOLOGY: E NETWORK, WEB & SECURITY Volume 18 Issue 2 Version 1.0 Year 2018 Type: Double Blind Peer Reviewed International Research Journal Publisher: Global Journals Online ISSN: 0975-4172 & Print ISSN: 0975-4350

# An ACO and Mobile Sink based Algorithm for Improvement of Ml-Mac for Wsns using Compressive Sensing

## By Neha Sharma & Sandeep Sharma

Guru Nanak Dev University

Abstract- WSN is becoming key subject of research in computational basic principle because of its great deal of applications. ACO( Ant Colony Optimization) constructs the redirecting or routing tree via a method by which, for every single circular or round, Base Station (BS) chooses the root node in addition to shows the following substitute for every node. In order to prevail over the actual constraints with the sooner work a new increased method proposed in this research work. The proposed method has the capacity to prevail over the constraints of ACO routing protocol using the principle with reactivity, mobile sink and also the compressive sensing technique. In this paper we measure the main parameters that affect the wsn that are network lifetime, packets dropped, throughput, end to end delay and remaining energy for proposed algorithm and simulation results have shown that the proposed algorithm is highly effective.

Keywords: mobile sink; ACO; compressive sensing; ML-MAC.

GJCST-E Classification: C.1.3, F.2.0



Strictly as per the compliance and regulations of:



© 2018. Neha Sharma & Sandeep Sharma. This is a research/review paper, distributed under the terms of the Creative Commons Attribution-Noncommercial 3.0 Unported License http://creativecommons.org/licenses/by-nc/3.0/), permitting all non-commercial use, distribution, and reproduction inany medium, provided the original work is properly cited.

## An ACO and Mobile Sink based Algorithm for Improvement of MI-Mac for Wsns using Compressive Sensing

Neha Sharma  $^{\alpha}$  & Sandeep Sharma  $^{\sigma}$ 

Abstract- WSN is becoming key subject of research in computational basic principle because of its great deal of applications. ACO( Ant Colony Optimization) constructs the redirecting or routing tree via a method by which, for every single circular or round, Base Station (BS) chooses the root node in addition to shows the following substitute for every node. In order to prevail over the actual constraints with the sooner work a new increased method proposed in this research work. The proposed method has the capacity to prevail over the constraints of ACO routing protocol using the principle with reactivity, mobile sink and also the compressive sensing technique. In this paper we measure the main parameters that affect the wsn that are network lifetime, packets dropped, throughput, end to end delay and remaining energy for proposed algorithm and simulation results have shown that the proposed algorithm is highly effective.

*Keywords: mobile sink;* ACO; *compressive sensing; ML-MAC.* 

#### I. INTRODUCTION

Sensor Networks (WSN) Wireless is an arrangement of hundreds or many small scale sensor hubs that have capacities of detecting, building up remote correspondence between each other and doing computational and preparing operations. Wireless sensor networks are used in many applications.Multi-layer Mac Protocol is an effective technique used in WSNs. It is designed with two main features: less active time and lesser collisions. Sensor hubs in ML-MAC have a very short active time which would lessen the vitality required to communicate with other nodes. Eventually, the number of collisions in cases where two or more nodes try to send at the same time is minimized in ML-MAC. This spares the vitality required to re-send the corrupted packets along these lines expanding system lifetime.ML-MAC demonstrate much better execution of the vitality utilization contrasted and the current MAC conventions. In this paper we further try to optimize the ML-MAC protocol by applying the techniques of Compressive sensing and ACO( Ant Colony Optimization).

ACO: ACO calculation depends on the conduct of genuine ants. While moving a few ants discover food store pheromones while in transit to their homes, and

Author  $\alpha$   $\sigma$ : Computer engineering and technology Department, Guru nanak dev university, Amritsar, India.

alternate ants take after pheromones saved before by different ants. Over the long haul, pheromones dissipate, opening up new conceivable outcomes, and ants coordinate to pick a way with vigorously laid pheromones. Along these lines, ants meet to most optimum path from their home to a food deposits with just pheromone data [1]. ACO depends on swarm intelligence. In swarm knowledge complex aggregate conduct rises up out of the conduct of numerous basic specialists. ACO has taking after gualities.

- 1. ACO uses search encounters (spoke to by pheromones) and area learning (spoke to by inheuristic data) to quicken the search procedure.
- 2. In ACO, ants are stochastic productive systems that construct arrangements while strolling on a graph.
- 3. Ants act simultaneously and freely.
- 4. Top notch arrangement develops through worldwide co-operation.
- 5. Roundabout correspondence by means of communication with environment
- 6. Diminish direct correspondence.
- 7. Pheromones vanish. Consequently abstains from being caught in nearby optima.
- 8. Can be utilized as a part of element application
- 9. Positive feedback prompts fast disclosure of good solutions
- 10. Circulated calculation maintains a strategic distance from untimely merging.

Mobile sink: The correspondences in the WSN have the many to-one property in that information from an extensive number of sensor hubs have a tendency to be amassed into a few sinks. Since multi-hop routing is by and large required for far off sensor hubs from the sinks to save energy, the hubs close to a sink can be loaded with transferring a lot of activity from other hubs. This problem is called the "crowded centre effect" [8] or the "energy hole problem" .It results in vitality consumption at the hubs close to the sink too early, prompting the partition of the sink from whatever is left of hubs that even now have a lot of vitality. In any case, by moving the sink in the sensor field, one can maintain a strategic distance from or moderate the energy hole problem and expect an expanded system lifetime.

Comptressive sensing: Compressive sensing (CS) is recent technique of simultaneously sensing and

e-mails: nehasharmagndu@yahoo.com, sandeep.cse@gndu.ac.in

areatly

Distributed

compressing that is highly appealing for fully distributed compression in wireless sensor networks (WSNs). WSNs observing ecological marvels over expansive geographic territories gather estimations from an extensive number of circulated sensors. Compressive Sensing gives a viable method for revelation and remaking of capacities with just a subset of tests. The issue of information examining and accumulation in remote sensor systems (WSNs) is getting to be basic as bigger systems are being sent. Expanding system size stances noteworthy information gathering challenges, for what concerns examining and transmission coordination and system lifetime. To handle these issues, in-system in-network compression techniques are getting to be vital answers for develop network lifetime.

## II. Related Work

Manish Kumar Jha et al.[13] gives an enhanced time synchronized relay node based ML-MAC convention for WSNs. Manish Kumar Jha et al.[3] introduced a algorithm for enhanced time synchronization.

Tao [et.al] [2014] [14] present a innovative media access system characterized as Wireless Arbitration.

S. Singh et al. [2] proposed a ACO method and discovered the sink area for which the quantity of sensors is least among every accessible area in the matrix. In their calculation, they process aggregate of separations of the objectives from that sensor, which are in its reach. At that point they include these totals for all sensors in the network. This separation compares to the given sink area. Then rehash same procedure for registering the separation by changing the sink area in the lattice. That sink area for which the separation is least is picked and this sink area requires least number of sensors to cover all objectives.

Z. Li and Q. Shi [3] proposed another vitality successful QoS routing convention. The calculation is to speeds up the joining of ant colony algorithm by using SNGF to optimize routing candidate nodes; the pheromone is characterized as a blend of connection burden and transmission capacity delay.

S. Okdem and D. Karaboga[4] acquaints another methodology with routing operations in remote sensor systems (WSNs).

Compressive Sensing gives a powerful method for revelation and remaking of capacities with only a subset of samples. Customary CS depends on consistently circulated tests which limits reasonableness of CS based recuperation. To improve the adaptability of sampling and implementation, D. C. Dhanapala et.al [5] proposed approach utilizes irregular walk based examples.

W. Yan et.al [6] introduced a very simple deterministic measurement matrix design algorithm

Kronecker compressive sensing (KCS) two structures against a typical arrangement of artificial signals legitimately worked to typify the primary attributes of characteristic signs. J.Wang et.al [9] separates the system into a few groups and cluster heads are chosen inside every group. At that point, a mobile sink speaks with every cluster head to gather information specifically through short range correspondences. The ACO calculation has been used in this work keeping in mind the end goal to locate the ideal mobility direction for the mobile sink.B.Nazir and H.Hasbullah provide a mobile sink based routing protocol for prolonging network lifetime[10]. N.Vlajic and D.Stenvanoic performed analysis of zigbee-based wireless sensor networks with path constrained mobile sink[11]. Y.Nizhamudong et.al[12] evaluated the cost of route wireless sensor network with a mobile sink. PROPOSED ALOGITHM III.

(SDMMDA), based on which the data gathering and

reconstruction in wireless sensor networks (WSNs) are

C.Caione

compressed

et.al[7]

sensing (DCS)

compared

and

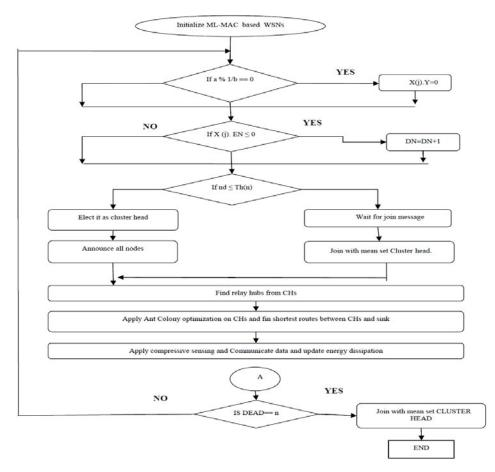
enhanced.

The proposed algorithm follows following steps:

- i. Initialize ML-MAC based remote sensor system.
- ii. Check if "a" every single current nodes '1/b' ideal percentages end up being dead if yes then exhibit no. of utilized bees speaking to any arrangement of hub equal to zero else proceed next stride.In the event that a % 1/b== 0 ......(1)
- iii. "X" is no. of appointed bees "j" is any hub that needs to end up the CH in that round "Y" is the set of hubs that previously chosen as CHs Cluster head in past '1/p' round.

 iv. Check assuming no. of utilized bees speaking to any hub in remaining vitality is proportional to zero if yes then dead hub is dead +1 else keep on next node.

$$dead = dead + 1$$
 .....(3)



FLOWCHART OF PROPOSED ALGORITHM

#### Figure 1

 Check whether "rnd" is less than threshold value if yes than set as cluster head (CH) and report all hubs else wait and join with mean set cluster head.

IF  $rnd \le TH(n)$  .....(4)

- vi. Find relay hub from Cluster Head.
- vii. Apply Ant Colony Optimization (ACO) on CHs to discover short routes way amongst CHs and sink.
- viii. Apply compressive sensing and Communicate information and update vitality dissemination.
- ix. Check whether dead is equivalent to no. of hubs "n" if yes then Join with mean set (CH)cluster head else go to step 2. Is dead == n

## IV. EXPERIMENTAL SETUP

For performing the simulation we are using MATLAB 2010a version 7.10.0.499 32-bit.We are using windows 7 core i5 processor with 64 bit operating system and 4GB RAM.

## V. EXPERIMENTAL RESULTS

The main objective of simulation is to evaluate the performance of proposed algorithm .In the simulations we refer to network with nodes varying from 100 to 600.we get the following results which the effectiveness of algorithm.

Table 1: Network Lifetime
---------------------------

No. of nodes	Exiting	ACO based ml- mac	Mobile sink and aco baesd ML- mac
100	49	60	69
150	50	54	58
200	50	61	71
250	49	73	81
300	49	71	71
350	49	73	71
400	49	88	72
450	49	71	71
500	49	71	71
600	49	83	86

#### Table 2: Remaining Energy

No. of nodes	Exiting	ACO based ml- mac	Mobile sink and aco baesd ML- mac
100	19.4779	24.4513	24.4516
150	29.9045	37.7087	37.9928
200	40.6416	51.7361	51.9828
250	51.0113	65.2385	65.5300
300	62.0976	79.0836	79.2515
350	71.2310	92.5709	92.8383
400	83.0392	105.8739	106.5069
450	92.3126	120.0419	120.3627
500	103.9739	133.6166	133.9290
600	124.2635	160.6876	161.1973

## Table 3: Throughput

No. of nodes	Exiting	ACO based ml- mac	Mobile sink and aco baesd ML- mac
100	3620	4980	4964
150	5565	7682	7790
200	7570	10586	10652
250	9509	13367	13419
300	11572	16803	16238
350	13226	19032	19028
400	15459	21801	21880
450	17206	24655	24733
500	19325	27435	27537
600	23144	32994	33127

#### Table 4: End To End Delay

No. of nodes	Exiting	ACO based ml- mac	Mobile sink and aco baesd ML- mac
100	0.6436	0.1084	0.1201
150	0.9438	0.1041	0.0984
200	1.2171	0.1371	0.7141
250	1.6492	0.1637	0.3470
300	1.7300	0.1816	0.1746
350	2.0176	0.1938	0.1898
400	2.1084	0.2368	0.2278
450	2.5062	0.2529	0.3223
500	2.8251	0.3051	0.3415
600	3.2361	0.4563	0.4070

No. of nodes	Exiting	ACO based ml- mac	Mobile sink and aco baesd ML- mac
100	128	10.2000	19.3600
150	129	2.7867	6.0667
200	121.5000	8.0700	17.7400
250	109.6400	12.2800	27.3240
300	104.2667	17.0633	16.8733
350	112.1143	18.6229	16.6343
400	103.5250	33.4975	17.3000
450	107.6444	16.2111	16.0378
500	103.5000	16.1300	15.9260
600	104.2667	28.0100	30.7883

#### Table 5: Packets Dropped

## **References** Références Referencias

- 1. M. Dorigo and T. Stutzle, *Ant Colony Optimization*, A Bradfordbook, London, England, 2004
- S. Singh, S. Chand and B. Kumar, "Optimum deployment of sensors in WSNs," *Information Systems and Computer Networks (ISCON), 2014 International Conference on*, Mathura, 2014, pp. 113-117. doi: 10.1109/ICISCON.2014.6965229
- Z. Li and Q. Shi, "An QoS Algorithm Based on ACO for Wireless Sensor Network," *High Performance Computing and Communications & 2013 IEEE International Conference on Embedded and Ubiquitous Computing (HPCC\_EUC), 2013 IEEE 10th International Conference on*, Zhangjiajie, 2013, pp. 1671-1674.
- 4. S. Okdem and D. Karaboga, "Routing in Wireless Sensor Networks Using Ant Colony Optimization," *First NASA/ESA Conference on Adaptive Hardware and Systems (AHS'06)*, Istanbul, 2006, pp. 401-404.doi: 10.1109/AHS.2006.63
- D. C. Dhanapala, V. W. Bandara, A. Pezeshki and A. P. Jayasumana, "Phenomena discovery in WSNs: A compressive sensing based approach," 2013 IEEE International Conference on Communications (ICC), Budapest, 2013, pp. 1851-1856. doi: 10.1109/ICC.2013.6654790
- W. Yan, Q. Wang, Y. Shen, Y. Wang and Q. Han, "An efficient data gathering and reconstruction method in WSNs based on compressive sensing,"*Instrumentation and Measurement Technology Conference (I2MTC), 2012 IEEE International*, Graz, 2012, pp. 2028-2033. doi: 10.1109/I2MTC.2012.6229316
- C. Caione, D. Brunelli and L. Benini, "Compressive Sensing Optimization for Signal Ensembles in WSNs," in *IEEE Transactions on Industrial Informatics*, vol. 10, no. 1, pp. 382-392, Feb. 2014.doi: 10.1109/TII.2013.2266097
- 8. L. Popa, A. Rostamizadeh, R. M. Karp, and C. Papadimitriou, "Balancingtraffic load in wireless

networks with curveball routing," in *MobiHoc07*, Sept 2007, pp. 170–179.

- J. Wang, J. Cao, B. Li, S. Lee and R. S. Sherratt, "Bio-inspired ant colony optimization based clustering algorithm with mobile sinks for applications in consumer home automation networks," in *IEEE Transactions on Consumer Electronics*, vol. 61, no. 4, pp. 438-444, November 2015.
- B. Nazir and H. Hasbullah, "Mobile Sink based Routing Protocol (MSRP) for Prolonging Network Lifetime in Clustered Wireless Sensor Network," *Computer Applications and Industrial Electronics (ICCAIE), 2010 International Conference on*, Kuala Lumpur, 2010, pp. 624-629.doi: 10.1109/ICCAIE.2010.5735010
- N. Vlajic and D. Stevanovic, "Performance Analysis of ZigBee-Based Wireless Sensor Networks with Path-Constrained Mobile Sink(s)," Sensor Technologies and Applications, 2009. SENSORCOMM '09. Third International Conference on, Athens, Glyfada, 2009, pp. 61-68.doi: 10.1109/SENSORCOMM.2009.114
- Y. Nizhamudong, N. Nakaya, Y. Hagihara and Y. Koui, "Performance evaluation of route cost for wireless sensor networks with a mobile sink," SICE Annual Conference (SICE), 2011 Proceedings of, Tokyo, 2011, pp. 2029-203
- Khurana, Manju, Ranjana Thalore, Vikas Raina, and Manish Kumar Jha. "Improved time synchronization in ML-MAC for WSN using relay nodes." AEU-International Journal of Electronics and Communications 69, no. 11 (2015): 1622-1626
- 14. Tao Zheng; Gidlund, M.; Akerberg, J., "Medium access protocol design for time-critical applications in wireless sensor networks," in Factory Communication Systems (WFCS), 2014 10th IEEE Workshop on, vol., no., pp.1-7, 5-7 May 2014 doi: 0.1109/WFCS.2014.6837585

## This page is intentionally left blank



GLOBAL JOURNAL OF COMPUTER SCIENCE AND TECHNOLOGY: E NETWORK, WEB & SECURITY Volume 18 Issue 2 Version 1.0 Year 2018 Type: Double Blind Peer Reviewed International Research Journal Publisher: Global Journals Online ISSN: 0975-4172 & Print ISSN: 0975-4350

## A Model for Congestion Mitigation in Long-Term Evolution Networks using Traffic Shaping

## By Kuyoro Shade O. & Oyebode Aduragbemi

Babcock University

*Abstract-* Long-Term Evolution (LTE) has evolved the field of data transmission, bringing about the era of 4th Generation Networks capable of providing broadband speeds to mobile users based on the development experienced in the field of data transmission. There has been a sporadic increase in the utilization of Long-Term Evolution (LTE) networks, due to the ever-growing utilization of network links and network services, certain issues begin to rise, one of such issues is the problem of congestion. The more utilized a network becomes, the more vulnerable it is to congestion. Data networks become congested when network cannot keep up with the growing demand for the networks resources. The focus of this work is on proposing a model to mitigate the effects of congestion on Long-Term Evolution (LTE) networks. The model was evaluated using the NS-2 network simulator and Network Utilization, Network Delay, Throughput metrics would be used to evaluate the efficiency of the model. The enhanced model performed better and more efficiently than previous solutions, offering a better way to mitigate the effects of congestion in Long-Term Evolution networks.

Keywords: long-term evolution, congestion, mitigate, delay, throughput.

GJCST-E Classification: C.2.1, C.2.3



Strictly as per the compliance and regulations of:



© 2018. Kuyoro Shade O. & Oyebode Aduragbemi. This is a research/review paper, distributed under the terms of the Creative Commons Attribution-Noncommercial 3.0 Unported License http://creativecommons.org/licenses/by-nc/3.0/), permitting all non-commercial use, distribution, and reproduction inany medium, provided the original work is properly cited.

## A Model for Congestion Mitigation in Long-Term Evolution Networks using Traffic Shaping

Kuyoro Shade O. <sup>a</sup> & Oyebode Aduragbemi <sup>a</sup>

Abstract- Long-Term Evolution (LTE) has evolved the field of data transmission, bringing about the era of 4th Generation Networks capable of providing broadband speeds to mobile users based on the development experienced in the field of data transmission. There has been a sporadic increase in the utilization of Long-Term Evolution (LTE) networks, due to the ever-growing utilization of network links and network services, certain issues begin to rise, one of such issues is the problem of congestion. The more utilized a network becomes, the more vulnerable it is to congestion. Data networks become congested when network cannot keep up with the growing demand for the networks resources. The focus of this work is on proposing a model to mitigate the effects of congestion on Long-Term Evolution (LTE) networks. The model was evaluated using the NS-2 network simulator and Network Utilization, Network Delay, Throughput metrics would be used to evaluate the efficiency of the model. The enhanced model performed better and more efficiently than previous solutions, offering a better way to mitigate the effects of congestion in Long-Term Evolution networks. The results obtained from the simulations showed that the enhanced model if implemented in Long-Term Evolution network will reduce the effects of congestion, improving network throughput and overall performance.

*Keywords:* long-term evolution, congestion, mitigate, delay, throughput.

#### I. INTRODUCTION

he Internet, created as far back as January 1983, has revolutionized communication, business and also wealth creation (Sagar & Shankar, 2013). The Internet and basically all kinds of networks can be viewed logically as a queue of packets. Packets are unit of data fragments that are constantly being transmitted between nodes, and this is the foundation of all forms of networking. Networks perform the tasks of packet transmission between nodes thereby reducing the number of packets remaining in the queue waiting to be transmitted. The exponential increase of network usage and also network capacity brings up more comprehensive issues which are paramount to the network's overall performance (Alkharashi, 2016).

High-Speed Packet Access (HSPA) and Long-Term Evolution (LTE) technology (ERICSSON, 2007). It is estimated that global mobile users will surpass 5 billion by the end of year 2017 (GSMA, 2017), that is more than two-thirds of the world's population, one can only imagine the amount of traffic that will be generated with such great number of users (Internet World Stats, 2017). Long Term Evolution (LTE) has propelled the world into an age of affordable, reliable and also efficient data services, user experience is greatly improved; also improving the Quality of Service (QoS), giving room for more sophisticated applications requiring huge bandwidth including streaming services, mobile video blogging, TV over IP, advanced gaming services and so on.

The Long-Term Evolution technology brings about so many beneficial advantages over previous technologies to both users and the network administrators, these advantages can be categorized into three major points; which are performance and capacity; simplicity and a wide range of terminals (Khalil, 2015). The present advancement in communication technologies has led to an exponential and sporadic increase in the transmission of data, voice and also in multimedia application which makes use of packet switching technology, with this increase in traffic, problems involving proper routing of packets become paramount because when the subnet is flooded with too many packets, performance will be affected.

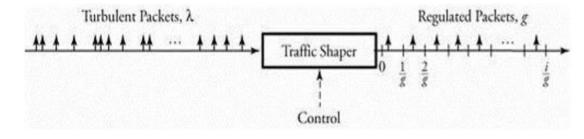
The problem of congestion has existed far back as the creation of computer networks, it has persisted to modern networks and solutions are far from being absolute. Long-Term Evolution technologies offers high speed broadband services at cheap and efficient rates to users (Sauter, 2011). This technology is built on packet switching which means that data is broken down into packets and these packets are transported via routes to their destinations, due to the dynamic nature of packet switching the packets can follow different routes and on getting to the destination all the packets are gathered and the data is rebuilt from the packets (Willassen, 2003). Congestion can easily disrupt network process, as a result of heavy traffic on the network packet can be delayed, timed out, contain error and sometimes even be lost. This is a serious problem leaving networks clogged with so much traffic and so little work is done.

## II. TRAFFIC SHAPING

One of the major causes of congestion in most network is the fact that they take on huge amount of traffic and over time the network traffic limit is exceeded thus, congestion is created and if this is not addressed it leads to a congestive collapse (E-Learning Atria, 2013).

Author α σ: Department of Computer Science, Babcock University, Nigeria. e-mail: oyebodeaduragbemi@hotmail.com

If the network host could be made to maintain a uniform rate of transmitting packets, congestion occurrence would reduce in the network. Also, another method to achieve congestion management would be to make packet transmit at a more predictable rate, this approach is also known as Traffic Shaping. In the practicality of networking, packets are transmitted with an irregular pattern and this could be problematic (Balchunas, 2010). Traffic shaping in network communication controls the access to the bandwidth available for transmission of packets, it regulates both incoming and outgoing data in other to avoid congestive collapse and it controls the delay which occurs as packets are being transmitted (Agarwal, 2000). Packets with irregular pattern of transmission i.e. turbulent packets which are transmitted a rate of  $\lambda$  are regulated with the aid of a Traffic Shaper into regular patterns at an interval of 1/g.



Source: E-Learning Atria, 2013

#### *Figure 1:* How Turbulent Packets $\lambda$ are shaped to Regulated Packets g

Traffic shaping deals with regulating the burstiness or average data transmission rate, it is different from other forms of congestion control. Other techniques such as the Transmission Control Protocol (TCP) congestion control set certain thresholds to the amount of data that can be transmitted once congestion begins to occur, it is not concerned with the rate at which it is sent. A Service Level Agreement (SLA) is a policy agreement which is reached between the consumer and the service provider, which makes the consumer to adhere to this data transmission rate (Hu & Guo, 2016).

There are major two methods for managing traffic that exceeds the specified rate, one method is traffic shaping which is being addressed in this study, the other is traffic policing although it is very similar to traffic shaping, it is different in terms of implementation and also operations. Traffic shaping is implement on the user or consumer side of the subnet and it would regulate traffic that exceed the specified rate stated by the network providers, as long as consumers and network providers adhere to this basic term congestion is reduced drastically (Balchunas, 2010). Monitoring of traffic flow is what is referred to as traffic policing. Traffic policing is implemented on the provider's side of the subnet, it forces the network provider's traffic to be drop or regulated to a constant rate as soon the specified transmission rate is exceeded. Data traffic that is dropped will in turn be forced to be retransmitted and this can result in a starvation of packets on the consumer side of the subnet. Traffic policing is implemented for outbound traffic (traffic leaving the network) and also inbound traffic (traffic entering the network).

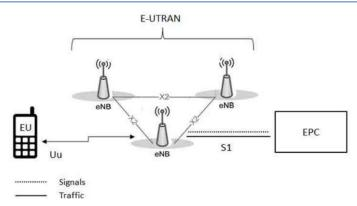
Traffic shaping is only implement on outbound traffic, therefore is prevents the loss of packets because sudden increase in system bandwidth usage is avoided. The architecture of the traffic shaper consists of a model that converts traffic of any form from being in deterministic to deterministic (Cisco Networks, 2017).

#### III. LONG TERM EVOLUTION ARCHITECTURE

The Third Generation Partnership Project (3GPP) Long Term Evolution architecture attempts to advance the pre-existing 3rd Generation Technology by actually realizing higher bandwidths availability, a wider coverage range, more efficient use of the data spectrum and also full integration coupled with an easy way to improve to upgrade existing 3G networks. Long Term Evolution architecture does all this through the use of an IP architecture, it can be described has a hybrid mobile network system architecture, due to how compatible the architecture is with other radio access technologies and several mobility mechanisms (Yahija, 2011).

At the highest level of abstraction, the network architecture is comprised of three major components:

- 1. The User Equipment (UE).
- 2. The Evolved UMTS Terrestrial Radio Access Network (E-UTRAN).
- 3. The Evolved Packet Core (EPC).



Source: Tutorials Point, 2017

*Figure 2:* The highest level of abstraction of the LTE Architecture

#### a) The User Equipment (UE)

The user equipment (UE) is any device which is used by the end user to gain access to a network. It could be of various forms, a hand held mobile phone, a computer i.e. desktop or laptop combined with a mobile broadband adapter and so on. The user equipment would connect the user to a base station but in the case of Long Term Evolution it connects to a eNodeB which a major component of the Evolved UMTS Terrestrial Radio Access Network (E-UTRAN). The interface between the user equipment and the eNodeB is the Uu interface.

b) Evolved UMTS Terrestrial Radio Access Network (E-UTRAN)

The air interface of the Long-Term Evolution (LTE) network is the Evolved UMTS Terrestrial Radio Access Network (E-UTRAN) which provides an upgraded path for mobile network communication (Yahija, 2011). It's a new radio access network standard which is designed to be a replacement to the UMTS, GSM, HSDPA, HSUPA and even circuit switched technologies. The Evolved UMTS Terrestrial Radio Access Network (E-UTRAN) is a new system which provide air interface between Long-Term Evolution (LTE) network elements, providing higher data rates and lowering latency which is optimised for packet data networks (Nortel, 2008).

#### c) The Evolved Packet Core (EPC)

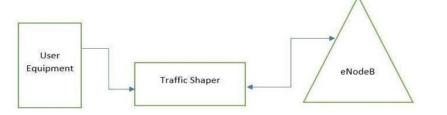
The Evolved Packet Core (EPC) is the framework which enhances the provision of data

packets on the Long-Term Evolution network. The Evolved Packet Core is the major component of the System Architecture Evolution (SAE) architecture (Sauter, 2011). The Evolved Packet Core is at the core of the network and provides significant advancement to the existing 3rd Generation technology in the following categories:

- 1. It has a simplifies architecture.
- 2. It is an all-IP Network (AIPN).
- 3. It supports higher throughput and lowers the latency rate.
- 4. It supports mobility between multiple heterogeneous networks.

## IV. Design of Experiment

The Long-Term Evolution architecture has various network element connected via interfaces. The User Equipment is connected via the air interface to the eNodeB, thus traffic flows in and out of the network via the air interface to the User Equipment. The traffic flow is not determined and the flow is not regulated. This work proposes that a module be added between the User Equipment and the eNodeB, a Traffic Shaper which shapes traffic and regulates the traffic flow. The traffic shaper would incorporate traffic shaping techniques, it would implement the token bucket and the leaky bucket algorithms. Outbound and inbound traffic were regulated using these techniques and the outcome of the traffic was adequately regulated and thus mitigate the effects of congestion in the network.



Source: Researcher Model, 2018

Figure 3: The Enhanced Model for Mitigating Congestion in Long-Term Evolution Architecture

#### a) Evaluation Procedure

This work would use a simulation approach to simulate the effect the enhanced model would have on a congested Long-Term Evolution network environment. The various performance metrics provided would be used to evaluate the performance of the model. The network throughout, average end-to-end delay, network utilization and packet delivery ratio were measured and thus provides the basics for evaluating the enhanced model.

## V. Long-Term Evolution Network Environment Simulation Result

A Long-Term Evolution Network environment was created using the NS-2 installed on a Linux Operating System. The network comprised of 3 eNodeBs and each of these eNodeBs was be connected to 10 User Equipment, also a Relay Node was added in other to make the simulation appear as realistic as possible. A packet size of about 1500 Bytes was used with a simulation time of 100 seconds. The TCP protocols employed were TCP Reno and SCTP.

The link parameters employed for the Long-Term Evolution network environment includes allocating 100 megabits per second of bandwidth to the server with a delay of 100 micro-second and also have 2 routers with bandwidth of 1 gigabits per second with a delay of 3 micro-second each. The 3 eNodeBs would have a bandwidth of 1 gigabits per second and a delay of 3 microsecond and the same parameter was used for the relay node.

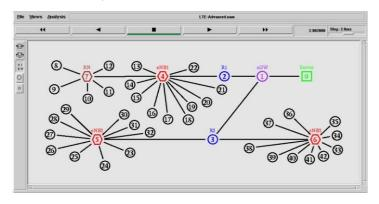


Figure 4: View of the Simulated Long-Term Evolution Network Environment

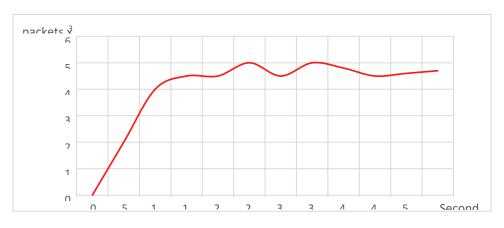
Figure 4 shows the real-time simulation of the Long-Term Evolution network environment. The green node in the Figure 4 represents the server, which symbolizes the Packet Data Network (PDN) aspect of the network and it is directly connected to the gateway. The two routers are connected to the gateway with a bandwidth of 1 gigabits per second and all the eNodeBs are connected to it in order to gain access to the server and this represents the Evolved UMTS Terrestrial Radio Access Network (E-UTRAN) segment of the network. Also, there are various User Equipment connected via the air interface to the eNodeBs.

## VI. Performance Evaluation of the Enhanced model

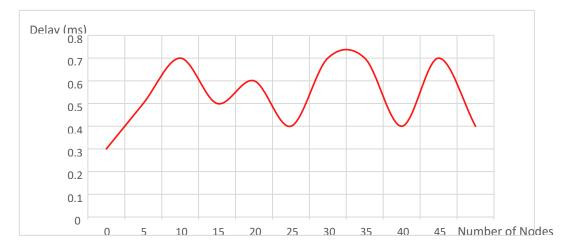
This work focuses on using 4 metrics in evaluating the performance of the enhanced model, the performance metrics used include the following:

- 1. Network Throughput
- 2. Average End-to-End Delay
- 3. Network Utilization
- 4. Packet Delivery Ratio

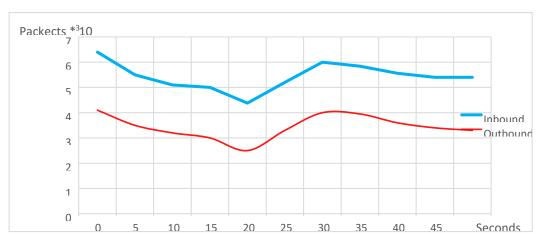
The results of the various simulations conducted are outlined in Figure 5, Figure 6, Figure 7 and Figure 8.











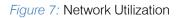




Figure 8: Packet Delivery Ratio

#### VII. DISCUSSION

Figure 5 shows that the throughput in the network does not decrease even as traffic increases overtime and Figure 6 shows the average end-to-end delay is at a constant rate. Figure 7 and Figure 8 show that network utilization is kept optimal and also the Packet Delivery Ratio is greatly reduced.

The simulation results presented in Figure 4.105, Figure 4.116, Figure 4.127 and Figure 4.138 all show that the enhanced model provides a better way to mitigate the effects on congestion in Long-Term Evolution Networks. It can be seen from the results obtained that h#as traffic increases over time network performance does not diminish but kept at an optimal level.

As seen in Figure 5, network throughput does not diminish despite increasing network traffic and also network utilization is kept at a consistent level, showing that packets are not lost and are successfully delivered from source to destination. It can also be seen that the delivery time for data packets and also the delay experienced is kept at a consistence low rate as depicted in Figure 6 and Figure 8, ensuring that packets do not spent too much time on the queue and reduces the likelihood of packets being timed out.

## VIII. CONCLUSION

Congestion is a difficult problem to solve across all networks of different types and sizes. Although different solutions are currently being used and also being proposed none has been able to adequately solve the problem. This research work focuses on Long-Term Evolution networks and proposed an enhanced model, which incorporates traffic shaping algorithms in other to be able to shape traffic as it enters into a network subsystem which gives networks better control over data traffic.

From the simulation results obtained, it can be seen that the enhanced model provides a better means

to control congestion. The enhanced model offers improved throughput and better network utilization. This means that network can perform better even when traffic continues to increase over time and also packet loss is reduced. Also, the average end-to-end delay and also packet delivery ratio is kept at a minimum constant ensuring that packet do not stay too long on the network queue and are not timed out.

In conclusion, the proposed enhanced model has shown that it can provide a better way to address the problem of congestion in Long-Term Evolution Networks.

#### IX. Recommendations

In this work, the effect of congestion on Long-Term Evolution networks was analysed and a solution was proposed using an enhanced model which would help to mitigate the effect congestion has on Long-Term Evolution Networks. There for this study recommends that adequate research is done in other network types and architecture that is currently been affected by congestion. The scope of this work was limited to congestion mitigation in Long-Term Evolution networks, this scope can be broadened to other network types and architecture.

## **References** Références Referencias

- 1. Agarwal, A. (2000). Quality of Service (QoS) in the New Public Network Architecture. *IEEE*, *1*(3), 62-69.
- 2. Alkharashi, A. (2016). Wireless & Tele communication. *Open Access Jorunal,* 8(4), 56-60.
- 3. Balchunas, A. (2010, June 24). *Introduction to QoS.* Retrieved from Route Ralley: http://www. routeralley.com.
- 4. Cisco Networks. (2017, August 2). Comparing Traffic Policing and Traffic Shaping for Bandwidth Limiting. Retrieved from Cisco Support: https://www.cisco. com/c/en/us/support/docs/quality-of-serviceqos/ qos-policing/19645- policevsshape.html

- Hu, X., & Guo, W. (2016). Congestion Control in Wireless Software Defined Networks with Propagation Delay and External Interference: A Robust Control Approach. *Hindawi Publishing Corporation, 12*(4), 56-55.
- 6. Internet World Stats. (2017, January 18). Internet World Stats. Retrieved from Internet World Stats, Usage and Population Satistics: http://www. internetworldstats.com/ stats.htm
- 7. Jayakumari, B., & Senthilkumar, J. (2015). Priority Based Congestion Control Dynamic Clustering Protocol in Mobile Wireless Sensor Networks. *Hindawi Publishing Corporation, 2*(1), 30-36.
- 8. Nortel. (2008). Long-Term Evolution (LTE): The vision beyond 3G. *Nortel Networks*, 2(5), 36-42.
- 9. Sagar, V., & Shankar, V. (2013). A study on 'Network Congestion Control Algorithms. *Global Research Analysis, 3*(2), 89-95.
- Sauter, M. (2011). From GSM to LTE: An Introduction to Mobile Networks and Mobile Broadband (Vol. 2). West Sussex: Wiley.
- 11. Willassen, S. Y. (2003). Forensics and the GSM mobile telephone system. *International Journal of Digital Evidence*, 5(4), 23-29.

## This page is intentionally left blank



GLOBAL JOURNAL OF COMPUTER SCIENCE AND TECHNOLOGY: E NETWORK, WEB & SECURITY Volume 18 Issue 2 Version 1.0 Year 2018 Type: Double Blind Peer Reviewed International Research Journal Publisher: Global Journals Online ISSN: 0975-4172 & Print ISSN: 0975-4350

## A Novel Survey Analysis on Energy-Aware Routing Protocols for Manet Applications

By N. Shyam Sunder Sagar & P Chandrasekar Reddy

Gitam University

Abstract- MANET system applications in today situation consume large amount of energy. This energy becomes an important parameter and scarce resource in MANETS. This energy consumption has to be reduced and harvested in the communication devices for enhanced usage of energy. Different energy aware and harvesting strategies have been devised using various protocols to achieve the reduction in usage of the available energy and power resources.

This paper surveys and illustrates the differences of various Energy-aware Routing Protocol used in MANETS based on the matrices used. These protocols provide some awareness in optimizing the Energy and Power Resources and limit the consumption when nodes are idle. This increases the life-time sustenance of the node and improves the performance widely investigating the energy efficiency protocols for ad-hoc infrastructure less MANET environment.

Keywords: MANET, energy aware routing, AEBD, EAOMDV, EA-RAW, energy optimization.

GJCST-E Classification: C.2.2



Strictly as per the compliance and regulations of:



© 2018. N. Shyam Sunder Sagar & P Chandrasekar Reddy. This is a research/review paper, distributed under the terms of the Creative Commons Attribution-Noncommercial 3.0 Unported License http://creativecommons.org/licenses/by-nc/3.0/), permitting all non-commercial use, distribution, and reproduction inany medium, provided the original work is properly cited.

## A Novel Survey Analysis on Energy-Aware Routing Protocols for Manet Applications

N. Shyam Sunder Sagar<sup>a</sup> & P Chandrasekar Reddy <sup>o</sup>

Abstract- MANET system applications in today situation consume large amount of energy. This energy becomes an important parameter and scarce resource in MANETS. This energy consumption has to be reduced and harvested in the communication devices for enhanced usage of energy. Different energy aware and harvesting strategies have been devised using various protocols to achieve the reduction in usage of the available energy and power resources.

This paper surveys and illustrates the differences of various Energy-aware Routing Protocol used in MANETS based on the matrices used. These protocols provide some awareness in optimizing the Energy and Power Resources and limit the consumption when nodes are idle. This increases the life-time sustenance of the node and improves the performance widely investigating the energy efficiency protocols for ad-hoc infrastructure less MANET environment. *Keywords: MANET, energy aware routing, AEBD, EAOMDV, EA-RAW, energy optimization.* 

#### I. INTRODUCTION

merging wireless technology and the increasing demand for MANET based applications gave rise to the evolution of different energy management methods and an effective way to reduce the energy losses in the operation. MANETS are self-organized infrastructure less mobile networks and to handle these various energy-aware routing protocols have been proposed .the network performance highly depends on the routing methodology based on pro-active and energy- aware routing methods. The best way to achieve is by a broadcast process by minimizing energy and the broadcast time interval [1].

MANETS are wireless networks where all the nodes are usually routers which depend on a protocol associated with routes and discoveries. These are characterized based on the energy, bandwidth capacity of the links and their dynamic alignment.

The dependency of the battery life is an asset associated in MANETS which makes the capabilities deteriorate for the node to disappear. Thus many researchers are focussing on reducing the energy consumption and harvesting the power and energy by optimum usage and increase the life-time. The different Nodes have limited power resource and these in turn results in the network service degradation. The purpose of this survey is to identify an effective protocol which optimizes and thus improves the node and the network life-time .In this survey, the organization the paper is done as follows.

Section II gives the related literature review on Recent Energy-aware routing protocols with the enhanced energy optimizing strategies used for the optimizing energy consumption in various scenarios.

Section III comparative distinctions on energy optimization based on various protocols used.

Section IV simulation Analyses of the energy efficient routing and parameterization of metrics.

Section V Gives the conclusion and the future perspective uses and applications based on objectives.

### II. SURVEY OF ENERGY EFFICIENT PROTOCOLS

Most of the energy-aware routing protocols reduce the consumed energy by using the routing metrics based on route table, where energy efficiency is calculated by the packet forwarding method. These methods route the information data using the path of maximum energy node or through the minimal end transmission packets, however the minimum transmission energy differs from the shortest path methods that are in use.

This will affect the life time and alternate paths have to be chosen. In the process alternate path selection Energy management principles have to support applications towards the demand for resources with respect to energy. Infrastructure and remote applications have to be catered to enhance the transmission rates and error detection and correction. With the IEEE 802.11 standard being introduced many protocols which helps in optimizing and enhancing the communication resources of the wireless systems are proposed.

This survey Adaptive Enhanced Distance Based Broadcasting Algorithm (AEDB), Optimized Link State Routing (OLSR) Protocol, Energy Ad-Hoc on-Demand Multi-Path Distance Vector Routing (EAOMDV) Protocol and Energy Aware Adaptive Restricted Access Window (EA-RAW).These techniques influence the transmission and energy efficiency of the IEEE 802.11 Standard system.

Author α: Assistant Professor, ECE Dept., GITAM University (Deemed), Hyderabad, India. e-mail: shyam428@gmail.com

Author o: Professor, coordination, ECE Dept., JNTUH, Kukatpally, Hyderabad, India.

#### a) Adaptive Enhanced Distance based Broadcasting Algorithm (AEDB)

AEBD is used to save energy in dense as well as in the sparse networks which is based on broadcasting method used in traditional EDB[2] .This mechanism uses the cross-layer technique which informs the upper layers regarding the signal level strength of messages received. Here the nodes are the masters to forward the message based on distance. This forwarding is done if the source node energy is higher than a predefined threshold values called border thresholds.

The energy remained is calculated based on the received energy detected in the beacons exchanged. To get in touch with the awareness of the mobility of the nodes, we add an extra fixed amount of energy to the one estimated called the margin Threshold.

Critically when networks are dense, there is a possibility of high connectivity which in turn reduces the power transmissions. Thus, the broadcasting process minimizes the transmission power for some neighbors saving energy and increase the performance. On the other side if the network is sparse, the network connectivity has to be maintained by the node, if not done so this would induce more difficult in spreading the message through the network [3]

Here when a MANET node feels the operating network is denser the transmission power has to be decreased to the border threshold .Higher threshold makes more reduction in energy this increases the forwarding and gives an enhanced performance for lower energy usage. This algorithm optimizes some multiple objectives based on the energy used, the coverage and the broadcast time. To have good coverage, minimum energy and broadcast time we use different thresholds for AEDB.

#### b) Optimized Link State Routing (OLSR) Protocol

OLSR is a proactive type of energy routing protocol where the route information is available immediately at each node for all the destinations in the network. Here the energy metrics evaluate the energy at each level of transmission and idle condition. Optimization is based on route which is the open shortest path first concept .This induces multipoint relay (MRP) which reduces the overhead of control and flooding is minimal.

Here the MRP reduces the number of transmissions based on broadcasting of messages containing neighbors, links and nodes [4]. In the process of the route calculation, the node fetches the information of its neighbor, and the topology information is refreshed periodically which enables each node to compute the routes to all of the known destinations using the shortest path algorithm [4].

The Route selection in OLSR uses the best path sorted order depending on the LSR and bandwidth. The maintenance of the route and energy efficiency is parameterized based on the energy value which is lesser then a fixed threshold else the link will be broken; a message route error request (RERR) is back sent indicating the route breakage where the discovery of route has to be reinitiated.

#### c) Energy Ad-Hoc on-Demand Multi-Path Distance Vector Routing (EAOMDV) Protocol

EAOMDV is an extension of AODV which is based on the multiple free loops, link and, paths that are disjoint. The list of next hop destinations and energy metrics have to be tabulated .The broad cast table, maximum hop count and alternate paths to the destinations have to be defined. The energy parameters are evaluated based on less hop count to reach the destination [5].

The node residual energy will be monitored during the path selection and the minimum energy shortest path is selected. The above method improves the life-time of the node and the network. Based on the residual amount energy the route is set in a descending manner, and node route will be set for the maximal energy residue node paths.

## d) Energy-Aware Adaptive Restricted Access Window (EA-RAW)

Raw will use the collisions implementations, and the optimization methodology is being based on the consumption of overall energy states at the MANET node. Here in this approach the data rate and the optimal solution are derived using the hill climb approach. This new MAC is based on decreasing the collision and limits the set of device access to the channel at any instant. This method consists of assigning equal time slots in multiples, where each slot is a device selected to a group during transmission[6].

Here in this MANET network the nodes are awakened during RAW internal else are in off mode, if in on a long RAW interval the device is on for longer duration spending the Idle wake up left energy[7]. To cater this only calculated ways are made to activate and based on successful transmission probabilities based on the window algorithm. This window algorithm calculates the simultaneous contenders based on hill climbing approach which sets the optimal device number and RAW duration for energy efficiency. This RAW methodology is based on Hill climbing approach

## III. Comparative Distinctions on Energy Awareness

Protocol	Route Selection	Basis Strategy	Energy Awareness	Advantage	
AEBD	Enhanced Distance based	Broadcast	Based on Energy Threshold	optimizes some multiple objectives	
OLSR	Open shortest path first	Multipoint relay (MRP)	Best path sorted order with a fixed threshold energy	reduces the overhead of control and flooding	
EAOMDV	Minimal energy shortest path is selected	Extension of AODV	The node residual energy are monitored	Improves the life- time of the node and the network	
EA-RAW	Hill climb approach	Assigning equal time slots in multiple	Based on the consumption of overall energy states	simultaneous contenders can be known	

Table 1: Comparisons and advantages associated

Based on the literature review the above table of comparison is made among the routing methods for energy awareness with the strategies employed and distinct advantages have been compared, this provides a review for using these protocols for Energy based awareness and optimizing and increasing the life-time of the MANET nodes[1-7].

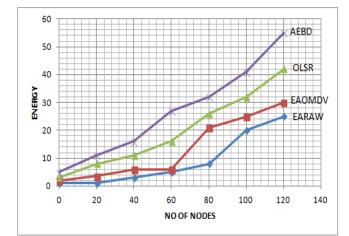
The above - mentioned protocols have been analyzed using network simulator (NS-2) area considered is 1000m\* 1000 m using CBR traffic for simulated for 80 sec time with the nodes varying from 40,80 and 120 at maximum speed 20 m/s and the different parameters assumed as below in table 2.

## IV. Simulation Analysis and Results

Number of Nodes	120	
Area	1000m*1000m	
Mobility Model	Random Way Point	
Traffic	CBR	
Frequency	0.9 GHz	
Initial Energy	40 J	
Transmit Energy	1.346 J	
Collision Energy	2.0 J	
Idle listen Power	0.05J	
Antenna	Omni directional	
Packet size	512 Bytes	
MAC Protocol	802.11 DCF	
Simulation Time	500 sec	
protocols	AEBD/OLSR/EAOMD	
	V/EARAW	

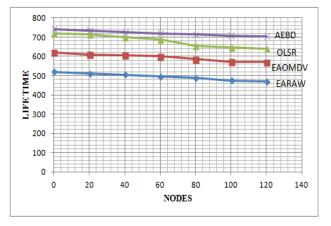
Table 2: Simulation Parameters

- a) *Energy Variance and Consumption:* This gives the energy consumed on an average at each node to the total energy and its variance after transmission.
- b) Average life-time: These projects the life-time of a node based on the total buffered, queuing and all possible delays induced during transmission
- c) *Packets dropped Number:* The indicates the number of data packets that are dropped and are unsuccessfully transmitted to the destination.



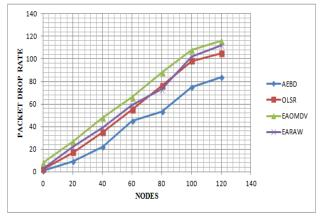
*Figure 1:* Comparison graph between Energy Variance versus Number of nodes

Figure.1. indicates the results for the energy variation and no of nodes for the various protocols using AEBD, OLSR, EAOMDV and EARAW. This gives a clear indication of the residual energy left at the node. On an average due to the induced awareness in the energy consumption the left over energy is conserved for future use and this gives clear enhanced representation for a higher optimization in harvesting for future.



*Figure 2:* Comparison graph between life-time versus Number of nodes

Figure 2 depicts the average network lifetime using the different routing algorithms where the life-time has been increased due to the awareness and we see the network lifetime is prolonged in by using these algorithms compared to un-optimized routings. The lifetime of the node has been increased making improvement in the performance widely investigating the energy efficiency.



*Figure 3:* Comparison graph between Packet Drop Rate versus Number of nodes

Figure .3 Shows the comparison of packets dropped for AEBD, OLSR, EAOMDV and EARAW and this comparison shows that AEBD and the other three protocols show lesser packet drop which is necessary parameter to improve the efficiency of the network this clarifies that the packet drop is minimum for the energyaware protocols. The energy efficiency of the system decreases upon reducing the number of devices.

## V. Conclusion

In this article various energy aware routing algorithms have been explored towards minimal energy usage and conservation of the exhausting energy practically to prologue the lifetime of the MANET node.

The proposed protocols for energy optimization using routing mentions enhanced scope for harvesting

the energy and increase the life-time of the MANET nodes. These results show better life -time and less packet drops rates and improved optimization for energy dissipation EA-RAW and EAOMDV based on the shortest paths, and hill climbing methods where the energy vested is lesser due to the broadcasting and multi-relaying strategies.

AEBD and OLSR are the existing methods where the energy variance is higher, and the gives scope for less optimization among the four protocols. These are selected to have reduced overheads, and the best of the shortest path with minimum delivered energy.

#### **References** Références Referencias

- 1. Ajita Singh, Yuxuan Xing, Hulya Seferoglu" Energy-Aware Cooperative Computation in Mobile Devices" in ISBN 978-3-901882-83-8 © 2016 IFIP.
- Patricia Ruiz, Bernabe Dorronsoro and Pascal Bouvry "Optimization and Performance Analysis of the AEDB Broadcasting Algorithm" 978-1-4577-0638-7 /11 © 2011 IEEE.
- 3. P. Ruiz and P. Bouvry, "Enhanced distance based broadcasting protocol with reduced energy consumption," in Workshop on Optimization Issues in Energy Efficient Distributed Systems (OPTIM), part of the 2010 International Conference on High Performance Computing and Simulation (HPCS), 2010, pp. 249–258.
- Mr. K. Prabu "Power Aware Routing Protocol in Mobile Ad-hoc Networks" IJCSI International Journal of Computer Science Issues, Volume 12, Issue 1, No 2, January 2015.
- Bhabani Sankar Gouda, Chandan Kumar Behera and Ranjit Kumar Behera "A Scenario Based Simulation Analysis and Performance Evaluation of Energy Efficiency Enhancement of Routing Protocols in MANET" 978-1-4673-5090-7/13/\$31.00
  ©2013 IEEE
- Yanru Wang, Yun Li, Kok Keong Chai, Yue Chen, John Schormans, "Energy-aware Adaptive Restricted Access Window for IEEE 802.11ah Based Networks" in 2015 IEEE 26th annual International Symposium on PMIRC: MAC and cross-layer Design.
- Yanru Wang, Kok Keong Chai, Yue Chen, John Schormans and Jonathan Looy "Energy-aware \_, Restricted Access Window Control with Retransmission Scheme for IEEE 802.11ah (Wi-Fi HaLow) based Networks".
- Dheeraj Kumar Anand, Shiva Prakash, "A Short Survey of Energy- Efficient Routing Protocols for Mobile Ad Hoc Networks", 2010 International Conference on Advances in Recent Technologies in Communication and Computing.

## GLOBAL JOURNALS GUIDELINES HANDBOOK 2018

WWW.GLOBALJOURNALS.ORG

## Fellows

## FELLOW OF ASSOCIATION OF RESEARCH SOCIETY IN COMPUTING (FARSC)

Global Journals Incorporate (USA) is accredited by Open Association of Research Society (OARS), U.S.A and in turn, awards "FARSC" title to individuals. The 'FARSC' title is accorded to a selected professional after the approval of the Editor-in-Chief/Editorial Board Members/Dean.



The "FARSC" is a dignified title which is accorded to a person's name viz. Dr. John E. Hall, Ph.D., FARSC or William Walldroff, M.S., FARSC.

FARSC accrediting is an honor. It authenticates your research activities. After recognition as FARSC, you can add 'FARSC' title with your name as you use this recognition as additional suffix to your status. This will definitely enhance and add more value and repute to your name. You may use it on your professional Counseling Materials such as CV, Resume, and Visiting Card etc.

The following benefits can be availed by you only for next three years from the date of certification:



FARSC designated members are entitled to avail a 40% discount while publishing their research papers (of a single author) with Global Journals Incorporation (USA), if the same is accepted by Editorial Board/Peer Reviewers. If you are a main author or co-author in case of multiple authors, you will be entitled to avail discount of 10%.

Once FARSC title is accorded, the Fellow is authorized to organize a symposium/seminar/conference on behalf of Global Journal Incorporation (USA). The Fellow can also participate in conference/seminar/symposium organized by another institution as representative of Global Journal. In both the cases, it is mandatory for him to discuss with us and obtain our consent.





You may join as member of the Editorial Board of Global Journals Incorporation (USA) after successful completion of three years as Fellow and as Peer Reviewer. In addition, it is also desirable that you should organize seminar/symposium/conference at least once.

We shall provide you intimation regarding launching of e-version of journal of your stream time to time. This may be utilized in your library for the enrichment of knowledge of your students as well as it can also be helpful for the concerned faculty members.



The FARSS can go through standards of OARS. You can also play vital role if you have any suggestions so that proper amendment can take place to improve the same for the Journals Research benefit of entire research community.

As FARSS, you will be given a renowned, secure and free professional email address with 100 GB of space e.g. johnhall@globaljournals.org. This will include Webmail, Spam Assassin, Email Forwarders, Auto-Responders, Email Delivery Route tracing, etc.





The FARSS will be eligible for a free application of standardization of their researches. Standardization of research will be subject to acceptability within stipulated norms as the next step after publishing in a journal. We shall depute a team of specialized research professionals who will render their services for elevating your researches to next higher level, which is worldwide open standardization.

The FARSS member can apply for grading and certification of standards of their educational and Institutional Degrees to Open Association of Research, Society U.S.A. Once you are designated as FARSS, you may send us a scanned copy of all of your credentials. OARS will verify, grade and certify them. This will be based on your academic records, quality of research papers published by you, and some more criteria. After certification of all your credentials by OARS, they will be published on



your Fellow Profile link on website https://associationofresearch.org which will be helpful to upgrade the dignity.



The FARSS members can avail the benefits of free research podcasting in Global Research Radio with their research documents. After publishing the work, (including

published elsewhere worldwide with proper authorization) you can upload your research paper with your recorded voice or you can utilize

chargeable services of our professional RJs to record your paper in their voice on request.

The FARSS member also entitled to get the benefits of free research podcasting of their research documents through video clips. We can also streamline your conference videos and display your slides/ online slides and online research video clips at reasonable charges, on request.





The FARSS is eligible to earn from sales proceeds of his/her researches/reference/review Books or literature, while publishing with Global Journals. The FARSS can decide whether he/she would like to publish his/her research in a closed manner. In this case, whenever readers purchase that individual research paper for reading, maximum 60% of its profit earned as royalty by Global Journals, will

be credited to his/her bank account. The entire entitled amount will be credited to his/her bank account exceeding limit of minimum fixed balance. There is no minimum time limit for collection. The FARSS member can decide its price and we can help in making the right decision.

The FARSS member is eligible to join as a paid peer reviewer at Global Journals Incorporation (USA) and can get remuneration of 15% of author fees, taken from the author of a respective paper. After reviewing 5 or more papers you can request to transfer the amount to your bank account.



## MEMBER OF ASSOCIATION OF RESEARCH SOCIETY IN SCIENCE (MARSS)

The 'MARSS ' title is accorded to a selected professional after the approval of the Editor-in-Chief / Editorial Board Members/Dean.

The "MARSS" is a dignified ornament which is accorded to a person's name viz. Dr. John E. Hall, Ph.D., MARSS or William Walldroff, M.S., MARSS.



MARSS accrediting is an honor. It authenticates your research activities. After becoming MARSS, you can add 'MARSS' title with your name as you use this recognition as additional suffix to your status. This will definitely enhance and add more value and repute to your name. You may use it on your professional Counseling Materials such as CV, Resume, Visiting Card and Name Plate etc.

The following benefitscan be availed by you only for next three years from the date of certification.



MARSS designated members are entitled to avail a 25% discount while publishing their research papers (of a single author) in Global Journals Inc., if the same is accepted by our Editorial Board and Peer Reviewers. If you are a main author or co-author of a group of authors, you will get discount of 10%.

As MARSS, you will be given a renowned, secure and free professional email address with 30 GB of space e.g. johnhall@globaljournals.org. This will include Webmail, Spam Assassin, Email Forwarders, Auto-Responders, Email Delivery Route tracing, etc.





We shall provide you intimation regarding launching of e-version of journal of your stream time to time. This may be utilized in your library for the enrichment of knowledge of your students as well as it can also be helpful for the concerned faculty members.

The MARSC member can apply for approval, grading and certification of standards of their educational and Institutional Degrees to Open Association of Research, Society U.S.A.





Once you are designated as MARSC, you may send us a scanned copy of all of your credentials. OARS will verify, grade and certify them. This will be based on your academic records, quality of research papers published by you, and some more criteria.

It is mandatory to read all terms and conditions carefully.

## AUXILIARY MEMBERSHIPS

## Institutional Fellow of Open Association of Research Society (USA)-OARS (USA)

Global Journals Incorporation (USA) is accredited by Open Association of Research Society, U.S.A (OARS) and in turn, affiliates research institutions as "Institutional Fellow of Open Association of Research Society" (IFOARS).

The "FARSC" is a dignified title which is accorded to a person's name viz. Dr. John E. Hall, Ph.D., FARSC or William Walldroff, M.S., FARSC.



The IFOARS institution is entitled to form a Board comprised of one Chairperson and three to five board members preferably from different streams. The Board will be recognized as "Institutional Board of Open Association of Research Society"-(IBOARS).

The Institute will be entitled to following benefits:



The IBOARS can initially review research papers of their institute and recommend them to publish with respective journal of Global Journals. It can also review the papers of other institutions after obtaining our consent. The second review will be done by peer reviewer of Global Journals Incorporation (USA) The Board is at liberty to appoint a peer reviewer with the approval of chairperson after consulting us.

The author fees of such paper may be waived off up to 40%.

The Global Journals Incorporation (USA) at its discretion can also refer double blind peer reviewed paper at their end to the board for the verification and to get recommendation for final stage of acceptance of publication.





The IBOARS can organize symposium/seminar/conference in their country on octain of Global Journals Incorporation (USA)-OARS (USA). The terms and conditions can be discussed separately.

The Board can also play vital role by exploring and giving valuable suggestions regarding the Standards of "Open Association of Research Society, U.S.A (OARS)" so that proper amendment can take place for the benefit of entire research community. We shall provide details of particular standard only on receipt of request from the Board.





The board members can also join us as Individual Fellow with 40% discount on total fees applicable to Individual Fellow. They will be entitled to avail all the benefits as declared. Please visit Individual Fellow-sub menu of GlobalJournals.org to have more

Journals Research relevant details.



We shall provide you intimation regarding launching of e-version of journal of your stream time to time. This may be utilized in your library for the enrichment of knowledge of your students as well as it can also be helpful for the concerned faculty members.



After nomination of your institution as "Institutional Fellow" and constantly functioning successfully for one year, we can consider giving recognition to your institute to function as Regional/Zonal office on our behalf.

The board can also take up the additional allied activities for betterment after our consultation.

## The following entitlements are applicable to individual Fellows:

Open Association of Research Society, U.S.A (OARS) By-laws states that an individual Fellow may use the designations as applicable, or the corresponding initials. The Credentials of individual Fellow and Associate designations signify that the individual has gained knowledge of the fundamental concepts. One is magnanimous and proficient in an expertise course covering the professional code of conduct, and follows recognized standards of practice.





Open Association of Research Society (US)/ Global Journals Incorporation (USA), as described in Corporate Statements, are educational, research publishing and GIODAL RESEARCH RADIO professional membership organizations. Achieving our individual Fellow or Associate status is based mainly on meeting stated educational research requirements.

Disbursement of 40% Royalty earned through Global Journals : Researcher = 50%, Peer Reviewer = 37.50%, Institution = 12.50% E.g. Out of 40%, the 20% benefit should be passed on to researcher, 15 % benefit towards remuneration should be given to a reviewer and remaining 5% is to be retained by the institution.



We shall provide print version of 12 issues of any three journals [as per your requirement] out of our 38 journals worth \$ 2376 USD.

#### Other:

## The individual Fellow and Associate designations accredited by Open Association of Research Society (US) credentials signify guarantees following achievements:

- The professional accredited with Fellow honor, is entitled to various benefits viz. name, fame, honor, regular flow of income, secured bright future, social status etc.
  - © Copyright by Global Journals | Guidelines Handbook

- In addition to above, if one is single author, then entitled to 40% discount on publishing research paper and can get 10% discount if one is co-author or main author among group of authors.
- The Fellow can organize symposium/seminar/conference on behalf of Global Journals Incorporation (USA) and he/she can also attend the same organized by other institutes on behalf of Global Journals.
- > The Fellow can become member of Editorial Board Member after completing 3yrs.
- The Fellow can earn 60% of sales proceeds from the sale of reference/review books/literature/publishing of research paper.
- Fellow can also join as paid peer reviewer and earn 15% remuneration of author charges and can also get an opportunity to join as member of the Editorial Board of Global Journals Incorporation (USA)
- This individual has learned the basic methods of applying those concepts and techniques to common challenging situations. This individual has further demonstrated an in-depth understanding of the application of suitable techniques to a particular area of research practice.

## Note :

- In future, if the board feels the necessity to change any board member, the same can be done with the consent of the chairperson along with anyone board member without our approval.
- In case, the chairperson needs to be replaced then consent of 2/3rd board members are required and they are also required to jointly pass the resolution copy of which should be sent to us. In such case, it will be compulsory to obtain our approval before replacement.
- In case of "Difference of Opinion [if any]" among the Board members, our decision will be final and binding to everyone.

## PREFERRED AUTHOR GUIDELINES

#### We accept the manuscript submissions in any standard (generic) format.

We typeset manuscripts using advanced typesetting tools like Adobe In Design, CorelDraw, TeXnicCenter, and TeXStudio. We usually recommend authors submit their research using any standard format they are comfortable with, and let Global Journals do the rest.

Alternatively, you can download our basic template from https://globaljournals.org/Template.zip

Authors should submit their complete paper/article, including text illustrations, graphics, conclusions, artwork, and tables. Authors who are not able to submit manuscript using the form above can email the manuscript department at submit@globaljournals.org or get in touch with chiefeditor@globaljournals.org if they wish to send the abstract before submission.

## Before and during Submission

Authors must ensure the information provided during the submission of a paper is authentic. Please go through the following checklist before submitting:

- 1. Authors must go through the complete author guideline and understand and *agree to Global Journals' ethics and code of conduct,* along with author responsibilities.
- 2. Authors must accept the privacy policy, terms, and conditions of Global Journals.
- 3. Ensure corresponding author's email address and postal address are accurate and reachable.
- 4. Manuscript to be submitted must include keywords, an abstract, a paper title, co-author(s') names and details (email address, name, phone number, and institution), figures and illustrations in vector format including appropriate captions, tables, including titles and footnotes, a conclusion, results, acknowledgments and references.
- 5. Authors should submit paper in a ZIP archive if any supplementary files are required along with the paper.
- 6. Proper permissions must be acquired for the use of any copyrighted material.
- 7. Manuscript submitted *must not have been submitted or published elsewhere* and all authors must be aware of the submission.

#### **Declaration of Conflicts of Interest**

It is required for authors to declare all financial, institutional, and personal relationships with other individuals and organizations that could influence (bias) their research.

## Policy on Plagiarism

Plagiarism is not acceptable in Global Journals submissions at all.

Plagiarized content will not be considered for publication. We reserve the right to inform authors' institutions about plagiarism detected either before or after publication. If plagiarism is identified, we will follow COPE guidelines:

Authors are solely responsible for all the plagiarism that is found. The author must not fabricate, falsify or plagiarize existing research data. The following, if copied, will be considered plagiarism:

- Words (language)
- Ideas
- Findings
- Writings
- Diagrams
- Graphs
- Illustrations
- Lectures

- Printed material
- Graphic representations
- Computer programs
- Electronic material
- Any other original work

## Authorship Policies

Global Journals follows the definition of authorship set up by the Open Association of Research Society, USA. According to its guidelines, authorship criteria must be based on:

- 1. Substantial contributions to the conception and acquisition of data, analysis, and interpretation of findings.
- 2. Drafting the paper and revising it critically regarding important academic content.
- 3. Final approval of the version of the paper to be published.

#### **Changes in Authorship**

The corresponding author should mention the name and complete details of all co-authors during submission and in manuscript. We support addition, rearrangement, manipulation, and deletions in authors list till the early view publication of the journal. We expect that corresponding author will notify all co-authors of submission. We follow COPE guidelines for changes in authorship.

#### Copyright

During submission of the manuscript, the author is confirming an exclusive license agreement with Global Journals which gives Global Journals the authority to reproduce, reuse, and republish authors' research. We also believe in flexible copyright terms where copyright may remain with authors/employers/institutions as well. Contact your editor after acceptance to choose your copyright policy. You may follow this form for copyright transfers.

#### **Appealing Decisions**

Unless specified in the notification, the Editorial Board's decision on publication of the paper is final and cannot be appealed before making the major change in the manuscript.

#### Acknowledgments

Contributors to the research other than authors credited should be mentioned in Acknowledgments. The source of funding for the research can be included. Suppliers of resources may be mentioned along with their addresses.

#### Declaration of funding sources

Global Journals is in partnership with various universities, laboratories, and other institutions worldwide in the research domain. Authors are requested to disclose their source of funding during every stage of their research, such as making analysis, performing laboratory operations, computing data, and using institutional resources, from writing an article to its submission. This will also help authors to get reimbursements by requesting an open access publication letter from Global Journals and submitting to the respective funding source.

#### Preparing your Manuscript

Authors can submit papers and articles in an acceptable file format: MS Word (doc, docx), LaTeX (.tex, .zip or .rar including all of your files), Adobe PDF (.pdf), rich text format (.rtf), simple text document (.txt), Open Document Text (.odt), and Apple Pages (.pages). Our professional layout editors will format the entire paper according to our official guidelines. This is one of the highlights of publishing with Global Journals—authors should not be concerned about the formatting of their paper. Global Journals accepts articles and manuscripts in every major language, be it Spanish, Chinese, Japanese, Portuguese, Russian, French, German, Dutch, Italian, Greek, or any other national language, but the title, subtitle, and abstract should be in English. This will facilitate indexing and the pre-peer review process.

The following is the official style and template developed for publication of a research paper. Authors are not required to follow this style during the submission of the paper. It is just for reference purposes.



#### Manuscript Style Instruction (Optional)

- Microsoft Word Document Setting Instructions.
- Font type of all text should be Swis721 Lt BT.
- Page size: 8.27" x 11<sup>1</sup>", left margin: 0.65, right margin: 0.65, bottom margin: 0.75.
- Paper title should be in one column of font size 24.
- Author name in font size of 11 in one column.
- Abstract: font size 9 with the word "Abstract" in bold italics.
- Main text: font size 10 with two justified columns.
- Two columns with equal column width of 3.38 and spacing of 0.2.
- First character must be three lines drop-capped.
- The paragraph before spacing of 1 pt and after of 0 pt.
- Line spacing of 1 pt.
- Large images must be in one column.
- The names of first main headings (Heading 1) must be in Roman font, capital letters, and font size of 10.
- The names of second main headings (Heading 2) must not include numbers and must be in italics with a font size of 10.

#### Structure and Format of Manuscript

The recommended size of an original research paper is under 15,000 words and review papers under 7,000 words. Research articles should be less than 10,000 words. Research papers are usually longer than review papers. Review papers are reports of significant research (typically less than 7,000 words, including tables, figures, and references)

A research paper must include:

- a) A title which should be relevant to the theme of the paper.
- b) A summary, known as an abstract (less than 150 words), containing the major results and conclusions.
- c) Up to 10 keywords that precisely identify the paper's subject, purpose, and focus.
- d) An introduction, giving fundamental background objectives.
- e) Resources and techniques with sufficient complete experimental details (wherever possible by reference) to permit repetition, sources of information must be given, and numerical methods must be specified by reference.
- f) Results which should be presented concisely by well-designed tables and figures.
- g) Suitable statistical data should also be given.
- h) All data must have been gathered with attention to numerical detail in the planning stage.

Design has been recognized to be essential to experiments for a considerable time, and the editor has decided that any paper that appears not to have adequate numerical treatments of the data will be returned unrefereed.

- i) Discussion should cover implications and consequences and not just recapitulate the results; conclusions should also be summarized.
- j) There should be brief acknowledgments.
- k) There ought to be references in the conventional format. Global Journals recommends APA format.

Authors should carefully consider the preparation of papers to ensure that they communicate effectively. Papers are much more likely to be accepted if they are carefully designed and laid out, contain few or no errors, are summarizing, and follow instructions. They will also be published with much fewer delays than those that require much technical and editorial correction.

The Editorial Board reserves the right to make literary corrections and suggestions to improve brevity.

## Format Structure

## It is necessary that authors take care in submitting a manuscript that is written in simple language and adheres to published guidelines.

All manuscripts submitted to Global Journals should include:

#### Title

The title page must carry an informative title that reflects the content, a running title (less than 45 characters together with spaces), names of the authors and co-authors, and the place(s) where the work was carried out.

#### Author details

The full postal address of any related author(s) must be specified.

#### Abstract

The abstract is the foundation of the research paper. It should be clear and concise and must contain the objective of the paper and inferences drawn. It is advised to not include big mathematical equations or complicated jargon.

Many researchers searching for information online will use search engines such as Google, Yahoo or others. By optimizing your paper for search engines, you will amplify the chance of someone finding it. In turn, this will make it more likely to be viewed and cited in further works. Global Journals has compiled these guidelines to facilitate you to maximize the web-friendliness of the most public part of your paper.

#### Keywords

A major lynchpin of research work for the writing of research papers is the keyword search, which one will employ to find both library and internet resources. Up to eleven keywords or very brief phrases have to be given to help data retrieval, mining, and indexing.

One must be persistent and creative in using keywords. An effective keyword search requires a strategy: planning of a list of possible keywords and phrases to try.

Choice of the main keywords is the first tool of writing a research paper. Research paper writing is an art. Keyword search should be as strategic as possible.

One should start brainstorming lists of potential keywords before even beginning searching. Think about the most important concepts related to research work. Ask, "What words would a source have to include to be truly valuable in a research paper?" Then consider synonyms for the important words.

It may take the discovery of only one important paper to steer in the right keyword direction because, in most databases, the keywords under which a research paper is abstracted are listed with the paper.

#### **Numerical Methods**

Numerical methods used should be transparent and, where appropriate, supported by references.

#### Abbreviations

Authors must list all the abbreviations used in the paper at the end of the paper or in a separate table before using them.

#### Formulas and equations

Authors are advised to submit any mathematical equation using either MathJax, KaTeX, or LaTeX, or in a very high-quality image.

#### Tables, Figures, and Figure Legends

Tables: Tables should be cautiously designed, uncrowned, and include only essential data. Each must have an Arabic number, e.g., Table 4, a self-explanatory caption, and be on a separate sheet. Authors must submit tables in an editable format and not as images. References to these tables (if any) must be mentioned accurately.

#### Figures

Figures are supposed to be submitted as separate files. Always include a citation in the text for each figure using Arabic numbers, e.g., Fig. 4. Artwork must be submitted online in vector electronic form or by emailing it.

## Preparation of Eletronic Figures for Publication

Although low-quality images are sufficient for review purposes, print publication requires high-quality images to prevent the final product being blurred or fuzzy. Submit (possibly by e-mail) EPS (line art) or TIFF (halftone/ photographs) files only. MS PowerPoint and Word Graphics are unsuitable for printed pictures. Avoid using pixel-oriented software. Scans (TIFF only) should have a resolution of at least 350 dpi (halftone) or 700 to 1100 dpi (line drawings). Please give the data for figures in black and white or submit a Color Work Agreement form. EPS files must be saved with fonts embedded (and with a TIFF preview, if possible).

For scanned images, the scanning resolution at final image size ought to be as follows to ensure good reproduction: line art: >650 dpi; halftones (including gel photographs): >350 dpi; figures containing both halftone and line images: >650 dpi.

Color charges: Authors are advised to pay the full cost for the reproduction of their color artwork. Hence, please note that if there is color artwork in your manuscript when it is accepted for publication, we would require you to complete and return a Color Work Agreement form before your paper can be published. Also, you can email your editor to remove the color fee after acceptance of the paper.

### Tips for writing a good quality Computer Science Research Paper

Techniques for writing a good quality computer science research paper:

**1.** *Choosing the topic:* In most cases, the topic is selected by the interests of the author, but it can also be suggested by the guides. You can have several topics, and then judge which you are most comfortable with. This may be done by asking several questions of yourself, like "Will I be able to carry out a search in this area? Will I find all necessary resources to accomplish the search? Will I be able to find all information in this field area?" If the answer to this type of question is "yes," then you ought to choose that topic. In most cases, you may have to conduct surveys and visit several places. Also, you might have to do a lot of work to find all the rises and falls of the various data on that subject. Sometimes, detailed information plays a vital role, instead of short information. Evaluators are human: The first thing to remember is that evaluators are also human beings. They are not only meant for rejecting a paper. They are here to evaluate your paper. So present your best aspect.

**2.** *Think like evaluators:* If you are in confusion or getting demotivated because your paper may not be accepted by the evaluators, then think, and try to evaluate your paper like an evaluator. Try to understand what an evaluator wants in your research paper, and you will automatically have your answer. Make blueprints of paper: The outline is the plan or framework that will help you to arrange your thoughts. It will make your paper logical. But remember that all points of your outline must be related to the topic you have chosen.

**3.** Ask your guides: If you are having any difficulty with your research, then do not hesitate to share your difficulty with your guide (if you have one). They will surely help you out and resolve your doubts. If you can't clarify what exactly you require for your work, then ask your supervisor to help you with an alternative. He or she might also provide you with a list of essential readings.

**4.** Use of computer is recommended: As you are doing research in the field of computer science then this point is quite obvious. Use right software: Always use good quality software packages. If you are not capable of judging good software, then you can lose the quality of your paper unknowingly. There are various programs available to help you which you can get through the internet.

**5.** Use the internet for help: An excellent start for your paper is using Google. It is a wondrous search engine, where you can have your doubts resolved. You may also read some answers for the frequent question of how to write your research paper or find a model research paper. You can download books from the internet. If you have all the required books, place importance on reading, selecting, and analyzing the specified information. Then sketch out your research paper. Use big pictures: You may use encyclopedias like Wikipedia to get pictures with the best resolution. At Global Journals, you should strictly follow here.



**6.** Bookmarks are useful: When you read any book or magazine, you generally use bookmarks, right? It is a good habit which helps to not lose your continuity. You should always use bookmarks while searching on the internet also, which will make your search easier.

7. Revise what you wrote: When you write anything, always read it, summarize it, and then finalize it.

**8.** *Make every effort:* Make every effort to mention what you are going to write in your paper. That means always have a good start. Try to mention everything in the introduction—what is the need for a particular research paper. Polish your work with good writing skills and always give an evaluator what he wants. Make backups: When you are going to do any important thing like making a research paper, you should always have backup copies of it either on your computer or on paper. This protects you from losing any portion of your important data.

**9.** Produce good diagrams of your own: Always try to include good charts or diagrams in your paper to improve quality. Using several unnecessary diagrams will degrade the quality of your paper by creating a hodgepodge. So always try to include diagrams which were made by you to improve the readability of your paper. Use of direct quotes: When you do research relevant to literature, history, or current affairs, then use of quotes becomes essential, but if the study is relevant to science, use of quotes is not preferable.

**10.Use proper verb tense:** Use proper verb tenses in your paper. Use past tense to present those events that have happened. Use present tense to indicate events that are going on. Use future tense to indicate events that will happen in the future. Use of wrong tenses will confuse the evaluator. Avoid sentences that are incomplete.

11. Pick a good study spot: Always try to pick a spot for your research which is quiet. Not every spot is good for studying.

**12.** *Know what you know:* Always try to know what you know by making objectives, otherwise you will be confused and unable to achieve your target.

**13.** Use good grammar: Always use good grammar and words that will have a positive impact on the evaluator; use of good vocabulary does not mean using tough words which the evaluator has to find in a dictionary. Do not fragment sentences. Eliminate one-word sentences. Do not ever use a big word when a smaller one would suffice.

Verbs have to be in agreement with their subjects. In a research paper, do not start sentences with conjunctions or finish them with prepositions. When writing formally, it is advisable to never split an infinitive because someone will (wrongly) complain. Avoid clichés like a disease. Always shun irritating alliteration. Use language which is simple and straightforward. Put together a neat summary.

**14.** Arrangement of information: Each section of the main body should start with an opening sentence, and there should be a changeover at the end of the section. Give only valid and powerful arguments for your topic. You may also maintain your arguments with records.

**15.** Never start at the last minute: Always allow enough time for research work. Leaving everything to the last minute will degrade your paper and spoil your work.

**16.** *Multitasking in research is not good:* Doing several things at the same time is a bad habit in the case of research activity. Research is an area where everything has a particular time slot. Divide your research work into parts, and do a particular part in a particular time slot.

**17.** Never copy others' work: Never copy others' work and give it your name because if the evaluator has seen it anywhere, you will be in trouble. Take proper rest and food: No matter how many hours you spend on your research activity, if you are not taking care of your health, then all your efforts will have been in vain. For quality research, take proper rest and food.

18. Go to seminars: Attend seminars if the topic is relevant to your research area. Utilize all your resources.

**19.** *Refresh your mind after intervals:* Try to give your mind a rest by listening to soft music or sleeping in intervals. This will also improve your memory. Acquire colleagues: Always try to acquire colleagues. No matter how sharp you are, if you acquire colleagues, they can give you ideas which will be helpful to your research.

**20.** Think technically: Always think technically. If anything happens, search for its reasons, benefits, and demerits. Think and then print: When you go to print your paper, check that tables are not split, headings are not detached from their descriptions, and page sequence is maintained.

**21.** Adding unnecessary information: Do not add unnecessary information like "I have used MS Excel to draw graphs." Irrelevant and inappropriate material is superfluous. Foreign terminology and phrases are not apropos. One should never take a broad view. Analogy is like feathers on a snake. Use words properly, regardless of how others use them. Remove quotations. Puns are for kids, not grunt readers. Never oversimplify: When adding material to your research paper, never go for oversimplification; this will definitely irritate the evaluator. Be specific. Never use rhythmic redundancies. Contractions shouldn't be used in a research paper. Comparisons are as terrible as clichés. Give up ampersands, abbreviations, and so on. Remove commas that are not necessary. Parenthetical words should be between brackets or commas. Understatement is always the best way to put forward earth-shaking thoughts. Give a detailed literary review.

**22. Report concluded results:** Use concluded results. From raw data, filter the results, and then conclude your studies based on measurements and observations taken. An appropriate number of decimal places should be used. Parenthetical remarks are prohibited here. Proofread carefully at the final stage. At the end, give an outline to your arguments. Spot perspectives of further study of the subject. Justify your conclusion at the bottom sufficiently, which will probably include examples.

**23. Upon conclusion:** Once you have concluded your research, the next most important step is to present your findings. Presentation is extremely important as it is the definite medium though which your research is going to be in print for the rest of the crowd. Care should be taken to categorize your thoughts well and present them in a logical and neat manner. A good quality research paper format is essential because it serves to highlight your research paper and bring to light all necessary aspects of your research.

#### INFORMAL GUIDELINES OF RESEARCH PAPER WRITING

#### Key points to remember:

- Submit all work in its final form.
- Write your paper in the form which is presented in the guidelines using the template.
- Please note the criteria peer reviewers will use for grading the final paper.

#### **Final points:**

One purpose of organizing a research paper is to let people interpret your efforts selectively. The journal requires the following sections, submitted in the order listed, with each section starting on a new page:

*The introduction:* This will be compiled from reference matter and reflect the design processes or outline of basis that directed you to make a study. As you carry out the process of study, the method and process section will be constructed like that. The results segment will show related statistics in nearly sequential order and direct reviewers to similar intellectual paths throughout the data that you gathered to carry out your study.

#### The discussion section:

This will provide understanding of the data and projections as to the implications of the results. The use of good quality references throughout the paper will give the effort trustworthiness by representing an alertness to prior workings.

Writing a research paper is not an easy job, no matter how trouble-free the actual research or concept. Practice, excellent preparation, and controlled record-keeping are the only means to make straightforward progression.

#### General style:

Specific editorial column necessities for compliance of a manuscript will always take over from directions in these general guidelines.

To make a paper clear: Adhere to recommended page limits.

#### Mistakes to avoid:

- Insertion of a title at the foot of a page with subsequent text on the next page.
- Separating a table, chart, or figure—confine each to a single page.
- Submitting a manuscript with pages out of sequence.
- In every section of your document, use standard writing style, including articles ("a" and "the").
- Keep paying attention to the topic of the paper.
- Use paragraphs to split each significant point (excluding the abstract).
- Align the primary line of each section.
- Present your points in sound order.
- Use present tense to report well-accepted matters.
- Use past tense to describe specific results.
- Do not use familiar wording; don't address the reviewer directly. Don't use slang or superlatives.
- Avoid use of extra pictures—include only those figures essential to presenting results.

#### Title page:

Choose a revealing title. It should be short and include the name(s) and address(es) of all authors. It should not have acronyms or abbreviations or exceed two printed lines.

**Abstract:** This summary should be two hundred words or less. It should clearly and briefly explain the key findings reported in the manuscript and must have precise statistics. It should not have acronyms or abbreviations. It should be logical in itself. Do not cite references at this point.

An abstract is a brief, distinct paragraph summary of finished work or work in development. In a minute or less, a reviewer can be taught the foundation behind the study, common approaches to the problem, relevant results, and significant conclusions or new questions.

Write your summary when your paper is completed because how can you write the summary of anything which is not yet written? Wealth of terminology is very essential in abstract. Use comprehensive sentences, and do not sacrifice readability for brevity; you can maintain it succinctly by phrasing sentences so that they provide more than a lone rationale. The author can at this moment go straight to shortening the outcome. Sum up the study with the subsequent elements in any summary. Try to limit the initial two items to no more than one line each.

#### Reason for writing the article-theory, overall issue, purpose.

- Fundamental goal.
- To-the-point depiction of the research.
- Consequences, including definite statistics—if the consequences are quantitative in nature, account for this; results of any numerical analysis should be reported. Significant conclusions or questions that emerge from the research.

#### Approach:

- Single section and succinct.
- An outline of the job done is always written in past tense.
- o Concentrate on shortening results—limit background information to a verdict or two.
- Exact spelling, clarity of sentences and phrases, and appropriate reporting of quantities (proper units, important statistics) are just as significant in an abstract as they are anywhere else.

#### Introduction:

The introduction should "introduce" the manuscript. The reviewer should be presented with sufficient background information to be capable of comprehending and calculating the purpose of your study without having to refer to other works. The basis for the study should be offered. Give the most important references, but avoid making a comprehensive appraisal of the topic. Describe the problem visibly. If the problem is not acknowledged in a logical, reasonable way, the reviewer will give no attention to your results. Speak in common terms about techniques used to explain the problem, if needed, but do not present any particulars about the protocols here.



The following approach can create a valuable beginning:

- Explain the value (significance) of the study.
- Defend the model—why did you employ this particular system or method? What is its compensation? Remark upon its appropriateness from an abstract point of view as well as pointing out sensible reasons for using it.
- Present a justification. State your particular theory(-ies) or aim(s), and describe the logic that led you to choose them.
- o Briefly explain the study's tentative purpose and how it meets the declared objectives.

#### Approach:

Use past tense except for when referring to recognized facts. After all, the manuscript will be submitted after the entire job is done. Sort out your thoughts; manufacture one key point for every section. If you make the four points listed above, you will need at least four paragraphs. Present surrounding information only when it is necessary to support a situation. The reviewer does not desire to read everything you know about a topic. Shape the theory specifically—do not take a broad view.

As always, give awareness to spelling, simplicity, and correctness of sentences and phrases.

#### Procedures (methods and materials):

This part is supposed to be the easiest to carve if you have good skills. A soundly written procedures segment allows a capable scientist to replicate your results. Present precise information about your supplies. The suppliers and clarity of reagents can be helpful bits of information. Present methods in sequential order, but linked methodologies can be grouped as a segment. Be concise when relating the protocols. Attempt to give the least amount of information that would permit another capable scientist to replicate your outcome, but be cautious that vital information is integrated. The use of subheadings is suggested and ought to be synchronized with the results section.

When a technique is used that has been well-described in another section, mention the specific item describing the way, but draw the basic principle while stating the situation. The purpose is to show all particular resources and broad procedures so that another person may use some or all of the methods in one more study or referee the scientific value of your work. It is not to be a step-by-step report of the whole thing you did, nor is a methods section a set of orders.

#### Materials:

Materials may be reported in part of a section or else they may be recognized along with your measures.

#### Methods:

- Report the method and not the particulars of each process that engaged the same methodology.
- o Describe the method entirely.
- To be succinct, present methods under headings dedicated to specific dealings or groups of measures.
- Simplify—detail how procedures were completed, not how they were performed on a particular day.
- o If well-known procedures were used, account for the procedure by name, possibly with a reference, and that's all.

#### Approach:

It is embarrassing to use vigorous voice when documenting methods without using first person, which would focus the reviewer's interest on the researcher rather than the job. As a result, when writing up the methods, most authors use third person passive voice.

Use standard style in this and every other part of the paper—avoid familiar lists, and use full sentences.

#### What to keep away from:

- Resources and methods are not a set of information.
- o Skip all descriptive information and surroundings—save it for the argument.
- Leave out information that is immaterial to a third party.



#### **Results:**

The principle of a results segment is to present and demonstrate your conclusion. Create this part as entirely objective details of the outcome, and save all understanding for the discussion.

The page length of this segment is set by the sum and types of data to be reported. Use statistics and tables, if suitable, to present consequences most efficiently.

You must clearly differentiate material which would usually be incorporated in a study editorial from any unprocessed data or additional appendix matter that would not be available. In fact, such matters should not be submitted at all except if requested by the instructor.

#### Content:

- o Sum up your conclusions in text and demonstrate them, if suitable, with figures and tables.
- o In the manuscript, explain each of your consequences, and point the reader to remarks that are most appropriate.
- Present a background, such as by describing the question that was addressed by creation of an exacting study.
- Explain results of control experiments and give remarks that are not accessible in a prescribed figure or table, if appropriate.
- Examine your data, then prepare the analyzed (transformed) data in the form of a figure (graph), table, or manuscript.

#### What to stay away from:

- o Do not discuss or infer your outcome, report surrounding information, or try to explain anything.
- Do not include raw data or intermediate calculations in a research manuscript.
- Do not present similar data more than once.
- o A manuscript should complement any figures or tables, not duplicate information.
- Never confuse figures with tables—there is a difference.

#### Approach:

As always, use past tense when you submit your results, and put the whole thing in a reasonable order.

Put figures and tables, appropriately numbered, in order at the end of the report.

If you desire, you may place your figures and tables properly within the text of your results section.

#### Figures and tables:

If you put figures and tables at the end of some details, make certain that they are visibly distinguished from any attached appendix materials, such as raw facts. Whatever the position, each table must be titled, numbered one after the other, and include a heading. All figures and tables must be divided from the text.

#### Discussion:

The discussion is expected to be the trickiest segment to write. A lot of papers submitted to the journal are discarded based on problems with the discussion. There is no rule for how long an argument should be.

Position your understanding of the outcome visibly to lead the reviewer through your conclusions, and then finish the paper with a summing up of the implications of the study. The purpose here is to offer an understanding of your results and support all of your conclusions, using facts from your research and generally accepted information, if suitable. The implication of results should be fully described.

Infer your data in the conversation in suitable depth. This means that when you clarify an observable fact, you must explain mechanisms that may account for the observation. If your results vary from your prospect, make clear why that may have happened. If your results agree, then explain the theory that the proof supported. It is never suitable to just state that the data approved the prospect, and let it drop at that. Make a decision as to whether each premise is supported or discarded or if you cannot make a conclusion with assurance. Do not just dismiss a study or part of a study as "uncertain."

Research papers are not acknowledged if the work is imperfect. Draw what conclusions you can based upon the results that you have, and take care of the study as a finished work.

- You may propose future guidelines, such as how an experiment might be personalized to accomplish a new idea.
- Give details of all of your remarks as much as possible, focusing on mechanisms.
- Make a decision as to whether the tentative design sufficiently addressed the theory and whether or not it was correctly restricted. Try to present substitute explanations if they are sensible alternatives.
- One piece of research will not counter an overall question, so maintain the large picture in mind. Where do you go next? The best studies unlock new avenues of study. What questions remain?
- o Recommendations for detailed papers will offer supplementary suggestions.

#### Approach:

When you refer to information, differentiate data generated by your own studies from other available information. Present work done by specific persons (including you) in past tense.

Describe generally acknowledged facts and main beliefs in present tense.

#### The Administration Rules

Administration Rules to Be Strictly Followed before Submitting Your Research Paper to Global Journals Inc.

Please read the following rules and regulations carefully before submitting your research paper to Global Journals Inc. to avoid rejection.

Segment draft and final research paper: You have to strictly follow the template of a research paper, failing which your paper may get rejected. You are expected to write each part of the paper wholly on your own. The peer reviewers need to identify your own perspective of the concepts in your own terms. Please do not extract straight from any other source, and do not rephrase someone else's analysis. Do not allow anyone else to proofread your manuscript.

*Written material:* You may discuss this with your guides and key sources. Do not copy anyone else's paper, even if this is only imitation, otherwise it will be rejected on the grounds of plagiarism, which is illegal. Various methods to avoid plagiarism are strictly applied by us to every paper, and, if found guilty, you may be blacklisted, which could affect your career adversely. To guard yourself and others from possible illegal use, please do not permit anyone to use or even read your paper and file.

#### CRITERION FOR GRADING A RESEARCH PAPER (COMPILATION) BY GLOBAL JOURNALS INC. (US)

Please note that following table is only a Grading of "Paper Compilation" and not on "Performed/Stated Research" whose grading solely depends on Individual Assigned Peer Reviewer and Editorial Board Member. These can be available only on request and after decision of Paper. This report will be the property of Global Journals Inc. (US).

Topics	Grades		
	А-В	C-D	E-F
Abstract	Clear and concise with appropriate content, Correct format. 200 words or below	Unclear summary and no specific data, Incorrect form Above 200 words	No specific data with ambiguous information Above 250 words
Introduction	Containing all background details with clear goal and appropriate details, flow specification, no grammar and spelling mistake, well organized sentence and paragraph, reference cited	Unclear and confusing data, appropriate format, grammar and spelling errors with unorganized matter	Out of place depth and content, hazy format
Methods and Procedures	Clear and to the point with well arranged paragraph, precision and accuracy of facts and figures, well organized subheads	Difficult to comprehend with embarrassed text, too much explanation but completed	Incorrect and unorganized structure with hazy meaning
Result	Well organized, Clear and specific, Correct units with precision, correct data, well structuring of paragraph, no grammar and spelling mistake	Complete and embarrassed text, difficult to comprehend	Irregular format with wrong facts and figures
Discussion	Well organized, meaningful specification, sound conclusion, logical and concise explanation, highly structured paragraph reference cited		Conclusion is not cited, unorganized, difficult to comprehend
References	Complete and correct format, well organized	Beside the point, Incomplete	Wrong format and structuring

## INDEX

## С

Candidature · 15 Congestion · 33, 34, 35, 37, 40

## D

 $\begin{array}{l} \text{Deteriorate} \cdot 42 \\ \text{Deterministic} \cdot 29, 35 \\ \text{Disrupt} \cdot 34 \\ \text{Dissipate} \cdot 28 \\ \text{Distinct} \cdot 44 \end{array}$ 

### Μ

 $\begin{array}{l} \text{Magnitude} \cdot 11, 14 \\ \text{Mitigate}, \cdot 34 \end{array}$ 

#### Ρ

Paramount · 34 Pheromones · 28

### R

Reinitiated  $\cdot$  43 Resonant  $\cdot$  12, 14, 15, 17

## S

 $\begin{array}{l} \text{Sparse} \cdot 43 \\ \text{Spectrum} \cdot 11, 35 \\ \text{Sporadic} \cdot 33, 34 \\ \text{Spurious} \cdot 13 \end{array}$ 

## V

Vagueness · 1, 4



## Global Journal of Computer Science and Technology

N.

Visit us on the Web at www.GlobalJournals.org | www.ComputerResearch.org or email us at helpdesk@globaljournals.org



ISSN 9754350